

International GCSE Science (Double Award) (9–1) (Modular)

Specification

Pearson Edexcel International GCSE in Science (Double Award) (Modular) (4XSD1)

First teaching September 2024 First examination June 2025 First certification August 2025

Issue 1



About Pearson

We are the world's leading learning company operating in countries all around the world. We provide content, assessment and digital services to learners, educational institutions, employers, governments and other partners globally. We are committed to helping equip learners with the skills they need to enhance their employability prospects and to succeed in the changing world of work. We believe that wherever learning flourishes so do people.

References to third party materials made in this specification are made in good faith. Pearson does not endorse, approve or accept responsibility for the content of materials, which may be subject to change, or any opinions expressed therein. (Materials may include textbooks, journals, magazines and other publications and websites.)

All information in this specification is correct at time of publication.

Publication code: GQ000031

All the material in this publication is copyright © Pearson Education Limited 2024

Contents

1	Ab	out this specification	3
	Co	urse introduction	4
	Wh	y choose Pearson Edexcel qualifications?	6
		y choose the Pearson Edexcel International GCSE in Science puble Award) (Modular)?	7
	Suj	oporting you in planning and implementing thisqualification	9
2	Qı	alification at a glance	10
3	Sc	ience content	17
	Bic	ology content	19
	1	The nature and variety of living organisms	19
	2	Structure and functions in living organisms: Part 1	21
	3	Structure and functions in living organisms: Part 2	24
	4	Reproduction and inheritance	26
	5	Ecology and the environment	28
	6	Use of biological resources	30
	Ch	emistry content	32
	1	Principles of chemistry: Part 1	32
	2	Inorganic chemistry: Part 1	35
	3	Physical chemistry: Part 1	37
	4	Organic chemistry: Part 1	38
	5	Principles of chemistry: Part 2	40
	6	Inorganic chemistry: Part 2	42
	7	Physical chemistry: Part 2	44
	8	Organic chemistry: Part 2	45
	Ph	ysics content	46
	1	Forces and motion	46
	2	Electricity	48
	3	Energy resources and energy transfers	50
	4	Solids, liquids and gases: Part 1	52
	5	Waves	53
	6	Solids, liquids and gases: Part 2	56
	7	Magnetism and electromagnetism	57

	8	Radioactivity and particles	59
	9	Astrophysics	61
4	As	sessment information	63
	Ass	sessment objectives and weightings	67
	Rel	ationship of assessment objectives to components/papers	67
5	Ac	lministration and general information	68
	Ent	ries and forbidden combinations	68
		cess arrangements, reasonable adjustments, special consideration	
	and	d malpractice	68
	Aw	arding and reporting	71
	Lea	arner recruitment and progression	73
Арр	end	lices	75
	Ар	pendix 1: Codes	77
	Ар	pendix 2: Transferable skills	78
	Ар	pendix 3: Mathematical skills	80
	Ар	pendix 4: Command word taxonomy	82
	Ар	pendix 5: Suggested practical investigations	84
	Ар	pendix 6: The Periodic Table	87
	Ар	pendix 7: Physics formulae for relationships	88
	Ар	pendix 8: Electrical circuit symbols	90
	Ар	pendix 9: Glossary	91

1 About this specification

The Pearson Edexcel International GCSE in Science (Double Award) (Modular) is part of a suite of International GCSE (Modular) qualifications offered by Pearson.

This qualification is not accredited or regulated by any UK regulatory body. This specification includes the following key features.

Structure

The Pearson Edexcel International GCSE in Science (Double Award) is a modular qualification. All units are available in the June and November exam series and can be sat in any order or re-sat. A cash-in code must be used to obtain an overall grade for the qualification.

Content

The content is relevant, up-to-date, engaging and appropriate for an international audience.

Assessment

Untiered, written examinations with questions designed to be accessible to learners of all abilities.

Approach

It builds a foundation for learners wishing to progress to the Pearson Edexcel Advanced Subsidiary and Advanced GCE, International AS and A Level qualifications or equivalent qualifications, focusing on key biology, chemistry and physics theory.

Specification updates

This specification is Issue 1 and is valid for first teaching from September 2024, with first assessment from June 2025 and first certification from August 2025. If there are any significant changes to the specification, Pearson will inform centres in writing. Changes will also be posted on our website.

For more information, please visit <u>qualifications.pearson.com</u>.

Using this specification

This specification gives teachers guidance and encourages effective delivery of the qualification. The following information will help you get the most out of the content and guidance.

Content: this is arranged as separate biology, chemistry and physics topics in *3: Science content*. A summary of sub-topics is included at the start of each topic. As a minimum, all the bullet points in the content must be taught. The word 'including' in the content helps specify the detail of what must be covered.

Examples: throughout the content, we have included examples of what could be covered or what might support teaching and learning. It is important to note that examples are for illustrative purposes only and centres can use other examples. We have included examples that are easily understood and recognised by international centres.

Practical investigations: these are included in *3: Science content* as specification points in italics. Learners will develop knowledge and understanding of experimental skills through the context of the science they are learning. Experimental skills are assessed through written examinations.

Referencing: notation at the end of each sub-topic in the biology, chemistry and physics topics show statements that are in the Pearson Edexcel International GCSE in Biology (Modular), the Pearson Edexcel International GCSE in Chemistry (Modular) and the Pearson Edexcel International GCSE in Physics (Modular) specifications.

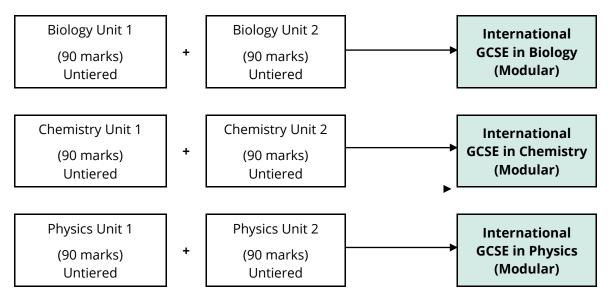
Course introduction

The Pearson Edexcel International GCSE in Science (Double Award) (Modular) is designed for use in schools and colleges. It is part of a suite of International GCSE Modular qualifications offered by Pearson.

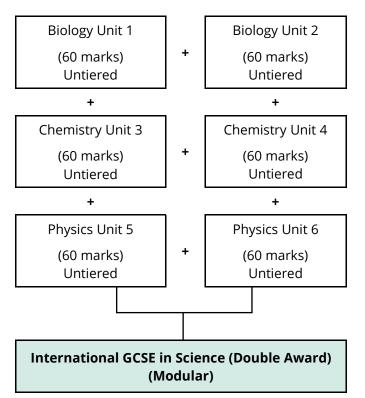
The course gives learners the opportunity to experience science within the context of their general education.

How assessment relates to the qualifications available is shown below.

International GCSE Separate Sciences (Modular)



International GCSE Double Award (Modular)



A Pearson Edexcel International GCSE in Science (Single Award) qualification is available in linear route only.

Qualification aims and objectives

The aims and objectives of this qualification are to enable learners to:

- learn about unifying patterns and themes in science and use them in new and changing situations
- acquire knowledge and understanding of scientific facts, terminology, concepts, principles and practical techniques
- apply the principles and concepts of science, including those related to the applications of science, to different contexts
- evaluate scientific information, making judgements on the basis of this information
- appreciate the practical nature of science, developing experimental and investigative skills based on correct and safe laboratory techniques
- analyse, interpret and evaluate data and experimental methods, drawing conclusions that are consistent with evidence from experimental activities and suggesting possible improvements and further investigations
- recognise the importance of accurate experimental work and reporting scientific methods in science
- select, organise and present relevant information clearly and logically using appropriate vocabulary, definitions and conventions
- develop a logical approach to problem solving in a wider context
- select and apply appropriate areas of mathematics relevant to science as set out under each topic
- prepare for more advanced courses in science and for other courses that require knowledge of science.

Why choose Pearson Edexcel qualifications?

Pearson - the world's largest education company

Edexcel academic qualifications are from Pearson, the UK's largest awarding organisation. With over 3.4 million learners studying our academic and vocational qualifications worldwide, we offer internationally recognised qualifications to schools, colleges and employers globally.

Pearson is recognised as the world's largest education company, allowing us to drive innovation and provide comprehensive support for Pearson Edexcel learners to acquire the knowledge and skills they need for progression in study, work and life.

A heritage you can trust

The background to Pearson becoming the UK's largest awarding organisation began in 1836, when a royal charter gave the University of London its first powers to conduct exams and confer degrees on its learners. With over 150 years of international education experience, Edexcel qualifications have firm academic foundations, built on the traditions and rigour associated with Britain's education system.

Results you can trust

Pearson's leading online marking technology has been shown to produce exceptionally reliable results, demonstrating that, at every stage, Pearson Edexcel qualifications maintain the highest standards.

Why choose the Pearson Edexcel International GCSE in Science (Double Award) (Modular)?

We have listened to feedback from all parts of the international school, UK independent school and language teaching community, including a large number of teachers. We have made changes that will engage international learners and give them skills that will support progression to further study in science and a range of other subjects.

The content and assessment approach for this qualification has been designed to meet learner needs in the following ways:

Key qualification features

At Pearson, we offer separate science modular qualifications in Biology, Chemistry and Physics, as well as Double Award Science modular qualifications – these have been designed to meet different learners' needs. The content and assessment approach in all our science qualifications has been designed to meet learners' needs in the following ways.

- Content that is interesting and engaging for learners but is also designed to ensure good preparation, both for those continuing to further study and for those who wish to work in a scientific field.
- There are opportunities to 'localise' the content to make it more relevant for learners in their own country.

Modular structure

• The modular assessment structure offers learners the flexibility to sit examinations when they are ready and provides opportunities to resit individual unit assessments before receiving an overall qualification grade.

Clear and straightforward question papers

• Our question papers are clear and accessible for all learners of all ability ranges and learning styles. Our mark schemes are straightforward, so that the assessment requirements are clear.

Broad and deep development of learners' skills

- The design of the revised international GCSE aims to extend learners' knowledge and understanding by broadening and deepening skills, for example learners develop the ability to:
 - focus on practical skills through a number of practicals listed in the specification content. These can be supplemented with other suggested practicals. The skills developed will be assessed through questions in written examinations.
 - improve learners' analytical and logic skills by applying understanding of scientific concepts and principles to a range of situations. This will include some examination questions that are more problem solving in style
 - address the need for mathematical skills to complement learners' science skills by covering a range of mathematical areas.

Progression

International GCSE (Modular) qualifications enable successful progression to A Level and beyond. Through our development process, we have consulted with International Advanced Level and GCE A Level teachers as well as higher education professors to validate the appropriateness of the qualification, including its content, skills development and assessment structure.

Courses to suit your learners' needs and interests

Teachers of science have a choice of International GCSE courses to deliver, each giving different levels of depth to meet learners' needs. Learners can be taught our Pearson Edexcel International GCSE in Biology (Modular), International GCSE in Chemistry (Modular), International GCSE in Physics (Modular) or our International GCSE in Science (Single Award). The latter offers a reduced amount of content, but is assessed to the same standard. Progression routes for these courses may vary slightly from those for the Pearson Edexcel International GCSE in Science (Double Award) (Modular).

More information about all our qualifications can be found on our Edexcel International GCSE pages at <u>qualifications.pearson.com</u>.

Supporting you in planning and implementing this qualification

Planning

- Our *Getting Started Guide* gives you an overview of the Pearson Edexcel International GCSE in Science (Double Award) (Modular) to help you understand the changes to content and assessment, and what these changes mean for you and your learners.
- We will provide you with an editable scheme of work.

Teaching and learning

• Print and digital learning and teaching resources promote any time, any place learning to improve learner motivation and encourage new ways of working.

Preparing for exams

- We will also provide you with a range of resources to help you prepare your learners for the assessments, including:
 - o specimen papers to support formative assessments and mock exams
 - examiner commentaries following each examination series.

ResultsPlus

ResultsPlus provides the most detailed analysis available of your learners' exam performance. It can help you to identify the topics and skills where further learning would benefit your learners.

examWizard

This is an included online data bank of past exam questions designed to support learners and teachers with exam preparation and assessment.

Training events

In addition to online training, we host a series of training events for teachers to deepen their understanding of our qualifications.

Get help and support

Our subject advisor service will ensure that you receive help and guidance from us. You can email our subject advisor at: <u>teachingscience@pearson.com</u>. You can also sign up to receive updates to keep up to date with our qualifications and allied support and service news.

2 Qualification at a glance

Qualification overview

The Pearson Edexcel International GCSE in Science (Double Award) (Modular) consists of six externally-assessed papers:

- Biology Unit 1
- Biology Unit 2
- Chemistry Unit 3
- Chemistry Unit 4
- Physics Unit 5
- Physics Unit 6

It is a modular qualification in which unit assessments can be sat and resat in any order.

Assessments must be cashed in to obtain a final grade for the qualification.

Content and assessment overview

Biology Unit 1	Unit code 4WSD1/1B	
Externally assessed	16.6% of the total	
Written examination: 1 hour and 10 minutes	International GCSE Science (Double Award) (Modular)	
Availability: June and November		
60 marks		
Content summary		
Assesses content listed below:		
1. The nature and variety of living organisms		
a. Characteristics of living organisms		
b. Variety of living organisms		
2. Structure and functions in living organisms: Part 1		
a. Level of organization		
b. Cell structure		
c. Biological molecules		
d. Movement of substances into and out of cells		
e. Nutrition		
f. Respiration		
g. Gas exchange		
Assessment		
A combination of different question styles, including multiple-choice questions, short-answer questions, calculations and extended open-response questions.		
A calculator may be used in the examinations.		

Bic	olog	y Unit 2	Unit code 4WSD2/1B
Ext	Externally assessed		16.6% of the total
Wr	itter	examination: 1 hour and 10 minutes	International GCSE Science (Double Award) (Modular)
Ava	ailat	ility: June and November	
60	mai	ks	
Со	nte	nt summary	
Ass	sess	es content listed below:	
3.	Str	ucture and functions in living organisms: Part 2	
	h.	Transport	
	i.	Excretion	
	j.	Co-ordination and response	
4.	Re	production and inheritance	
	a.	Reproduction	
	b.	Inheritance	
5.	Eco	logy and the environment	
	a.	The organism in the environment	
	b.	Feeding relationships	
	c.	Cycles within ecosystems	
	d.	Human influences on the environment	
6.	Us	e of biological resources	
	a.	Food production	
	b.	Selective breeding	
	c.	Genetic modification (genetic engineering)	
Assessment			
A combination of different question styles, including multiple-choice questions, short-answer questions, calculations and extended open-response questions.			
A c	A calculator may be used in the examinations.		

Chemistry Unit 3 Unit code 4WSD3/1C			
Externally assessed	16.6% of the total		
Written examination: 1 hour and 10 minutes	International GCSE Science (Double Award)		
Availability: June and November	(Modular)		
60 marks			
Content summary			
Assesses content listed below:			
1. Principles of chemistry: Part 1			
a. states of matter			
b. elements, mixtures & compound			
c. atomic structure			
d. periodic table			
e. chemical formulae, equations & calculations			
2. Inorganic chemistry: Part 1			
a. reactivity series			
b. acids, alkalis and titrations			
c. acids, bases and salt preparations			
3. Physical chemistry: Part 1			
a. energetics			
4. Organic chemistry: Part 1			
a. introduction			
b. crude oil			
c. alkanes			
d. alkenes			
Assessment			
A combination of different question styles, including multiple-choice questions, short-answer			

questions, calculations and extended open-response questions.

A calculator may be used in the examinations.

Ch	emi	istry Unit 4	Unit code 4WSD4/1C
Ext	ern	ally assessed	16.6% of the total
Wri	tter	n examination: 1 hour and 10 minutes	International GCSE Science (Double Award)
Ava	ilat	pility: June and November	(Modular)
60	mai	rks	
Coi	nte	nt summary	
Ass	ess	es content listed below:	
5.	Pri	nciples of chemistry: Part 2	
	d.	periodic table (note that this is the same content from 1. Princi	ples of chemistry: Part 1)
	e.	chemical formulae, equations & calculations (note that this is t 1. Principles of chemistry: Part 1)	he same content from
	f.	ionic bonding	
	g.	covalent bonding	
6.	Inc	organic chemistry: Part 2	
	d.	Group 1	
	e.	Group 7	
	f.	gases in the atmosphere	
	g.	chemical tests	
7.	Ph	ysical chemistry: Part 2	
	b.	rates of reaction	
	c.	reversible reactions and equilibrium	
8.	Or	ganic chemistry: Part 2	
	e.	synthetic polymers	

A combination of different question styles, including multiple-choice questions, short-answer questions, calculations and extended open-response questions.

A calculator may be used in the examinations.

Physics Unit 5 Unit code 4WSD5/1P		
Externally assessed	16.6% of the total	
Written examination: 1 hour and 10 minutes	International GCSE Science (Double Award)	
Availability: June and November	(Modular)	
60 marks		
Content summary		
Assesses content listed below:		
1. Forces and motion		
a. Units		
b. Movement and position		
c. Forces, movement, shape and momentum		
2. Electricity		
a. Units		
b. Mains electricity		
c. Energy and voltage circuits		
3. Energy resources and energy transfer		
a. Units		
b. Energy transfers		
c. Work and power		
4. Solids, liquids and gases: Part 1		
a. Units		
b. Density and pressure		
Assessment		
A combination of different question styles, including multiple-choice questions, short-answer questions, calculations and extended open-response questions.		

A calculator may be used in the examinations.

Ph	ysic	s Unit 6	Unit code 4WSD6/1P*	
Ext	erna	ally assessed	16.6% of the total	
Wr	itter	n examination: 1 hour and 10 minutes	International GCSE Science (Double Award)	
Ava	ailab	ility: June and November	(Modular)	
60	mar	ks		
Co	ntei	nt summary		
Ass	sess	es content listed below:		
5.	Wa	ves		
	a.	Units		
	b.	Properties of waves		
	c.	The electromagnetic spectrum		
	d.	Light and sound		
6.	Sol	ids, liquids and gases: Part 2		
	a.	Units (note that this is the same content from 4. Solids, liquids an	d gases: Part 1)	
	c.	Ideal gas molecules		
7.	Magnetism and electromagnetism			
	a.	Units		
	b.	Magnetism		
	c.	Electromagnetism		
	d.	Electromagnetism induction		
8.	Rad	dioactivity and particles		
	a.	Units		
	b.	Radioactivity		
	c.	Fission and fusion		
9.	Ast	rophysics		
	a.	Units		
	b.	Motion in the universe		
	c.	Stellar evolution		

questions, calculations and extended open-response questions.

A calculator may be used in the examinations.

* See *Appendix 1: Codes* for a description of this code and all the other codes relevant to this qualification.

3 Science content

Biology	/ content	19
1	The nature and variety of living organisms	19
2	Structure and functions in living organisms: Part 1	21
3	Structure and functions in living organisms: Part 2	24
4	Reproduction and inheritance	26
5	Ecology and the environment	28
6	Use of biological resources	30
Chemi	stry content	32
1	Principles of chemistry: Part 1	32
2	Inorganic chemistry: Part 1	35
3	Physical chemistry: Part 1	37
4	Organic chemistry: Part 1	38
5	Principles of chemistry: Part 2	40
6	Inorganic chemistry: Part 2	42
7	Physical chemistry: Part 2	44
8	Organic chemistry: Part 2	45
Physics	s content	46
1	Forces and motion	46
2	Electricity	48
3	Energy resources and energy transfers	50
4	Solids, liquids and gases: Part 1	52
5	Waves	53
6	Solids, liquids and gases: Part 2	56
7	Magnetism and electromagnetism	57
8	Radioactivity and particles	59
9	Astrophysics	61

Biology content

1 The nature and variety of living organisms

The following sub-topics are covered in this section.

- (a) Characteristics of living organisms
- (b) Variety of living organisms

(a) Characteristics of living organisms

Learners should:

- 1.1 understand how living organisms share the following characteristics:
 - they require nutrition
 - they respire
 - they excrete their waste
 - they respond to their surroundings
 - they move
 - they control their internal conditions
 - they reproduce
 - they grow and develop.

(b)	Variety of living organisms
Learı	ners should:
1.2	describe the common features shown by eukaryotic organisms: plants, animals, fungi and protoctists
	Plants: these are multicellular organisms; their cells contain chloroplasts and are able to carry out photosynthesis; their cells have cellulose cell walls; they store carbohydrates as starch or sucrose. Examples include flowering plants, such as a cereal (for example maize) and a herbaceous legume (for example peas or beans).
	Animals: these are multicellular organisms; their cells do not contain chloroplasts and are not able to carry out photosynthesis; they have no cell walls; they usually have nervous co- ordination and are able to move from one place to another; they often store carbohydrate as glycogen. Examples include mammals (for example humans) and insects (for example housefly and mosquito).
	Fungi: these are organisms that are not able to carry out photosynthesis; their body is usually organised into a mycelium made from thread-like structures called hyphae, which contain many nuclei; some examples are single-celled; their cells have walls made of chitin; they feed by extracellular secretion of digestive enzymes onto food material and absorption of the

organic products; this is known as saprotrophic nutrition; they may store carbohydrate as glycogen. Examples include *Mucor*, which has the typical fungal hyphal structure, and yeast, which is single-celled.

(b)	Variety of living organisms
Learn	ners should:
	Protoctists: these are microscopic single-celled organisms. Some, like <i>Amoeba</i> , that live in pond water, have features like an animal cell, while others, like <i>Chlorella</i> , have chloroplasts and are more like plants. A pathogenic example is <i>Plasmodium</i> , responsible for causing malaria.
1.3	describe the common features shown by prokaryotic organisms such as bacteria
	Bacteria: these are microscopic single-celled organisms; they have a cell wall, cell membrane, cytoplasm and plasmids; they lack a nucleus but contain a circular chromosome of DNA; some bacteria can carry out photosynthesis but most feed off other living or dead organisms. Examples include <i>Lactobacillus bulgaricus</i> , a rod-shaped bacterium used in the production of yoghurt from milk, and <i>Pneumococcus</i> , a spherical bacterium that acts as the pathogen causing pneumonia.
1.4	understand the term 'pathogen' and know that pathogens may include fungi, bacteria, protoctists and viruses
	Viruses: these are not living organisms. They are small particles, smaller than bacteria; they are parasitic and can reproduce only inside living cells; they infect every type of living organism. They have a wide variety of shapes and sizes; they have no cellular structure but have a protein coat and contain one type of nucleic acid, either DNA or RNA. Examples include the tobacco mosaic virus that causes discolouring of the leaves of tobacco plants by preventing the formation of chloroplasts, the influenza virus that causes flu and the HIV virus that causes AIDS.

2 Structure and functions in living organisms: Part 1

The following sub-topics are covered in this section.

- (a) Level of organisation
- (b) Cell structure
- (c) Biological molecules
- (d) Movement of substances into and out of cells
- (e) Nutrition
- (f) Respiration
- (g) Gas exchange

(a) Level of organisation

Learners should:

2.1 describe the levels of organisation in organisms: organelles, cells, tissues, organs and systems

(b)	Cell structure
Learn	ners should:
2.2	describe cell structures, including the nucleus, cytoplasm, cell membrane, cell wall, mitochondria, chloroplasts, ribosomes and vacuole
2.3	describe the functions of the nucleus, cytoplasm, cell membrane, cell wall, mitochondria, chloroplasts, ribosomes and vacuole
2.4	know the similarities and differences in the structure of plant and animal cells

Specification points 2.5 and 2.6 are in the Pearson Edexcel International GCSE in Biology (Modular) only.

(c) Bio	(c) Biological molecules	
Learn	Learners should:	
2.7	identify the chemical elements present in carbohydrates, proteins and lipids (fats and oils)	
2.8	describe the structure of carbohydrates, proteins and lipids as large molecules made up from smaller basic units: starch and glycogen from simple sugars, protein from amino acids, and lipid from fatty acids and glycerol	
2.9	practical: investigate food samples for the presence of glucose, starch, protein and fat	
2.10	understand the role of enzymes as biological catalysts in metabolic reactions	
2.11	understand how temperature changes can affect enzyme function, including changes to the shape of active site	
2.12	practical: investigate how enzyme activity can be affected by changes in temperature	
2.13	understand how enzyme function can be affected by changes in pH altering the active site	

(d)	Movement of substances into and out of cells
Learners should:	
2.15	understand the processes of diffusion, osmosis and active transport by which substances move into and out of cells
2.16	understand how factors affect the rate of movement of substances into and out of cells, including the effects of surface area to volume ratio, distance, temperature and concentration gradient
2.17	practical: investigate diffusion and osmosis using living and non-living systems
Specification point 2.14 is in the Pearson Edexcel International GCSE in Biology (Modular) only.	

(e) Nutrition Learners should: Flowering plants 2.18 understand the process of photosynthesis and its importance in the conversion of light energy to chemical energy 2.19 know the word equation and the balanced chemical symbol equation for photosynthesis 2.20 understand how varying carbon dioxide concentration, light intensity and temperature affect the rate of photosynthesis 2.21 describe the structure of the leaf and explain how it is adapted for photosynthesis 2.22 understand that plants require mineral ions for growth, and that magnesium ions are needed for chlorophyll and nitrate ions are needed for amino acids 2.23 practical: investigate photosynthesis, showing the evolution of oxygen from a water plant, the production of starch and the requirements of light, carbon dioxide and chlorophyll Humans 2.24 understand that a balanced diet should include appropriate proportions of carbohydrate, protein, lipid, vitamins, minerals, water and dietary fibre 2.25 identify the sources and describe the functions of carbohydrate, protein, lipid (fats and oils), vitamins A, C and D, the mineral ions calcium and iron, water and dietary fibre as components of the diet 2.26 understand how energy requirements vary with activity levels, age and pregnancy 2.27 describe the structure and function of the human alimentary canal, including the mouth, oesophagus, stomach, small intestine (duodenum and ileum), large intestine (colon and rectum) and pancreas 2.28 understand how food is moved through the gut by peristalsis 2.29 understand the role of digestive enzymes, including the digestion of starch to glucose by amylase and maltase, the digestion of proteins to amino acids by proteases and the digestion of lipids to fatty acids and glycerol by lipases 2.30 understand that bile is produced by the liver and stored in the gall bladder 2.31 understand the role of bile in neutralising stomach acid and emulsifying lipids 2.32 understand how the small intestine is adapted for absorption, including the structure of a villus

Specification point 2.33 is in the Pearson Edexcel International GCSE in Biology (Modular) only.

(f)	Respiration	
Learn	Learners should:	
2.34	understand how the process of respiration produces ATP in living organisms	
2.35	know that ATP provides energy for cells	
2.36	describe the differences between aerobic and anaerobic respiration	
2.37	know the word equation and the balanced chemical symbol equation for aerobic respiration in living organisms	
2.38	know the word equation for anaerobic respiration in plants and in animals	
2.39	practical: investigate the evolution of carbon dioxide and heat from respiring seeds or other suitable living organisms	

(g)	Gas exchange	
Learn	Learners should:	
Huma	ns	
2.46	describe the structure of the thorax, including the ribs, intercostal muscles, diaphragm, trachea, bronchi, bronchioles, alveoli and pleural membranes	
2.47	understand the role of the intercostal muscles and the diaphragm in ventilation	
2.48	explain how alveoli are adapted for gas exchange by diffusion between air in the lungs and blood in capillaries	
2.49	understand the biological consequences of smoking in relation to the lungs and the circulatory system, including coronary heart disease	
2.50	practical: investigate breathing in humans, including the release of carbon dioxide and the effect of exercise	

Specification points 2.40, 2.41, 2.42, 2.43, 2.44 and 2.45 are in the Pearson Edexcel International GCSE in Biology (Modular) only.

Г

3 Structure and functions in living organisms: Part 2

The following sub-topics are covered in this section.

- (h) Transport
- (i) Excretion
- (j) Co-ordination and response

(h)	Transport
Learn	ers should:
3.1	understand why simple, unicellular organisms can rely on diffusion for movement of substances in and out of the cell
3.2	understand the need for a transport system in multicellular organisms
Flowe	ring plants
3.3	describe the role of phloem in transporting sucrose and amino acids between the leaves and other parts of the plant
3.4	describe the role of xylem in transporting water and mineral ions from the roots to other parts of the plant
Huma	ns
3.9	describe the composition of the blood: red blood cells, white blood cells, platelets and plasma
3.10	understand the role of plasma in the transport of carbon dioxide, digested food, urea, hormones and heat energy
3.11	understand how adaptations of red blood cells make them suitable for the transport of oxygen, including shape, the absence of a nucleus and the presence of haemoglobin
3.12	understand how the immune system responds to disease using white blood cells, illustrated by phagocytes ingesting pathogens and lymphocytes releasing antibodies specific to the pathogen
3.15	describe the structure of the heart and how it functions
3.16	explain how the heart rate changes during exercise and under the influence of adrenaline
3.17	understand how specific factors may increase the risk of developing coronary heart disease
3.18	understand how the structure of arteries, veins and capillaries relates to their function
3.19	understand the general structure of the circulation system, including the blood vessels to and from the heart and the lungs, the liver and the kidneys

(i)	Excretion
Learners should:	
Flowering plants	
3.20	understand the origin of carbon dioxide and oxygen as waste products of metabolism and their loss from the stomata of a leaf
Humans	
3.21	know the excretory products of the lungs, kidneys and skin (organs of excretion)
Specification points 3.5, 3.6, 3.7, 3.8, 3.13 and 3.14 are in the Pearson Edexcel International GCSE in	

Biology (Modular) only.

(j)	Co-ordination and response
Learn	ers should:
3.30	understand how organisms are able to respond to changes in their environment
3.31	understand that homeostasis is the maintenance of a constant internal environment, and that body water content and body temperature are both examples of homeostasis
3.32	understand that a co-ordinated response requires a stimulus, a receptor and an effector
Flowe	ring plants
3.33	understand that plants respond to stimuli
3.34	describe the geotropic and phototropic responses of roots and stems
3.35	understand the role of auxin in the phototropic response of stems
Huma	ns
3.36	describe how nervous and hormonal communication control responses and understand the differences between the two systems
3.37	understand that the central nervous system consists of the brain and spinal cord, and is linked to sense organs by nerves
3.38	understand that stimulation of receptors in the sense organs sends electrical impulses along nerves into and out of the central nervous system, resulting in rapid responses
3.39	understand the role of neurotransmitters at synapses
3.40	describe the structure and functioning of a simple reflex arc, illustrated by the withdrawal of a finger from a hot object
3.41	describe the structure and function of the eye as a receptor
3.42	understand the function of the eye in focusing on near and distant objects, and in responding to changes in light intensity
3.43	describe the role of the skin in temperature regulation, with reference to sweating, vasoconstriction and vasodilation
3.44	understand the sources, roles and effects of the following hormones: adrenaline, insulin, testosterone, progesterone and oestrogen

Specification points 3.22, 3.23, 3.24, 3.25, 3.26, 3.27, 3.28, 3.29 and 3.45 are in the Pearson Edexcel International GCSE in Biology (Modular) only.

4 Reproduction and inheritance

The following sub-topics are covered in this section.

- (a) Reproduction
- (b) Inheritance

(a)	Reproduction
Learr	iers should:
4.1	understand the differences between sexual and asexual reproduction
4.2	understand that fertilisation involves the fusion of a male and female gamete to produce a zygote that undergoes cell division and develops into an embryo
Flowe	ring plants
4.3	describe the structures of an insect-pollinated and a wind-pollinated flower, and explain how each is adapted for pollination
4.4	understand that the growth of the pollen tube followed by fertilisation leads to seed and fruit formation
4.5	practical: investigate the conditions needed for seed germination
4.6	understand how germinating seeds utilise food reserves until the seedling can carry out photosynthesis
4.7	understand that plants can reproduce asexually by natural methods (illustrated by runners) and by artificial methods (illustrated by cuttings)
Huma	ins
4.8	understand how the structure of the male and female reproductive systems are adapted for their functions
4.9	understand the roles of oestrogen and progesterone in the menstrual cycle
4.11	describe the role of the placenta in the nutrition of the developing embryo
4.12	understand how the developing embryo is protected by amniotic fluid
4.13	understand the roles of oestrogen and testosterone in the development of secondary sexual characteristics

Specification point 4.10 is in the Pearson Edexcel International GCSE in Biology (Modular) only.

(b)	Inheritance
Learn	ers should:
4.14	understand that the genome is the entire DNA of an organism and that a gene is a section of a molecule of DNA that codes for a specific protein
4.15	understand that the nucleus of a cell contains chromosomes on which genes are located
4.19	understand how genes exist in alternative forms called alleles, which give rise to differences in inherited characteristics
4.20	understand the meaning of the terms: dominant, recessive, homozygous, heterozygous, phenotype, and genotype

(b)	Inheritance
Learn	ers should:
4.22	understand that most phenotypic features are the result of polygenic inheritance rather than single genes
4.23	describe patterns of monohybrid inheritance using a genetic diagram
4.24	understand how to interpret family pedigrees
4.25	predict probabilities of outcomes from monohybrid crosses
4.26	understand how the sex of a person is controlled by one pair of chromosomes, XX in a female and XY in a male
4.27	describe the determination of the sex of offspring at fertilisation, using a genetic diagram
4.28	understand how division of a diploid cell by mitosis produces two cells that contain identical sets of chromosomes
4.29	understand that mitosis occurs during growth, repair, cloning and asexual reproduction
4.30	understand how division of a cell by meiosis produces four cells, each with half the number of chromosomes, and that this results in the formation of genetically different haploid gametes
4.31	understand how random fertilisation produces genetic variation of offspring
4.32	know that in human cells the diploid number of chromosomes is 46 and the haploid number is 23
4.33	understand that variation within a species can be genetic, environmental, or a combination of both
4.34	understand that mutation is a rare, random change in genetic material that can be inherited
4.38	explain Darwin's theory of evolution by natural selection
4.39	understand how resistance to antibiotics can increase in bacterial populations, and appreciate how such an increase can lead to infections being difficult to control

Specification points 4.16, 4.17, 4.18, 4.21, 4.35, 4.36 and 4.37 are in the Pearson Edexcel International GCSE in Biology (Modular) only..

5 Ecology and the environment

The following sub-topics are covered in this section.

- (a) The organism in the environment
- (b) Feeding relationships
- (c) Cycles within ecosystems
- (d) Human influences on the environment

(a)	The organism in the environment
Learners should:	
5.1	understand the terms: population, community, habitat and ecosystem
5.2	practical: investigate the population size of an organism in two different areas using quadrats
5.5	understand how abiotic and biotic factors affect the population size and distribution of organisms

(b)	Feeding relationships	
Learn	Learners should:	
5.6	understand the names given to different trophic levels, including producers, primary, secondary and tertiary consumers, and decomposers	
5.7	understand the concepts of food chains, food webs, pyramids of number, pyramids of biomass and pyramids of energy transfer	
5.8	understand the transfer of substances and energy along a food chain	
5.9	understand why only about 10 per cent of energy is transferred from one trophic level to the next	

(c)	Cycles within ecosystems
Learners should:	
5.10	describe the stages in the carbon cycle, including respiration, photosynthesis, decomposition and combustion

Specification points 5.3, 5.4 and 5.11 are in the Pearson Edexcel International GCSE in Biology (Modular) only.

(d)	Human influences on the environment	
Learn	Learners should:	
5.12	understand the biological consequences of pollution of air by sulfur dioxide and carbon monoxide	
5.13	understand that water vapour, carbon dioxide, nitrous oxide, methane and Chlorofluorocarbons (CFCs) are greenhouse gases	
5.14	understand how human activities contribute to greenhouse gases	
5.15	understand how an increase in greenhouse gases results in an enhanced greenhouse effect and that this may lead to global warming and its consequences	
5.16	understand the biological consequences of pollution of water by sewage	
5.17	understand the biological consequences of eutrophication caused by leached minerals from fertiliser	

Specification point 5.18 is in the Pearson Edexcel International GCSE in Biology (Modular) only.

6 Use of biological resources

The following sub-topics are covered in this section.

- (a) Food production
- (b) Selective breeding
- (c) Genetic modification (genetic engineering)

(a)	Food production	
Learn	Learners should:	
Crop p	Crop plants	
6.1	describe how glasshouses and polythene tunnels can be used to increase the yield of certain crops	
6.2	understand the effects on crop yield of increased carbon dioxide and increased temperature in glasshouses	
6.3	understand how the use of fertiliser can increase crop yield	
6.4	understand the reasons for pest control and the advantages and disadvantages of using pesticides and biological control with crop plants	
Micro	-organisms	
6.5	understand the role of yeast in the production of food, including bread	
6.6	practical: investigate the role of anaerobic respiration by yeast in different conditions	
6.7	understand the role of bacteria (Lactobacillus) in the production of yoghurt	
6.8	understand the use of an industrial fermenter and explain the need to provide suitable conditions in the fermenter, including aseptic precautions, nutrients, optimum temperature and pH, oxygenation and agitation, for the growth of micro- organisms	

(b)	Selective breeding
Learners should:	
6.10	understand how selective breeding can develop plants with desired characteristics
6.11	understand how selective breeding can develop animals with desired characteristics

Specification point 6.9 is in the Pearson Edexcel International GCSE in Biology (Modular) only.

(C) Genetic modification (genetic engineering) Learners should: 6.12 understand how restriction enzymes are used to cut DNA at specific sites and ligase enzymes are used to join pieces of DNA together 6.13 understand how plasmids and viruses can act as vectors, which take up pieces of DNA, and then insert this recombinant DNA into other cells 6.14 understand how large amounts of human insulin can be manufactured from genetically modified bacteria that are grown in a fermenter 6.15 understand how genetically modified plants can be used to improve food production 6.16 understand that the term 'transgenic' means the transfer of genetic material from one species to a different species

Specification points 6.17, 6.18, 6.19 and 6.20 are in the Pearson Edexcel International GCSE in Biology (Modular) only.

Chemistry content

1 Principles of chemistry: Part 1

The following sub-topics are covered in this section.

- (a) States of matter
- (b) Elements, compounds and mixtures
- (c) Atomic structure
- (d) The Periodic Table
- (e) Chemical formulae, equations and calculations

(a)	States of matter
Lear	ners should:
1.1	understand the three states of matter in terms of the arrangement, movement and energy of the particles
1.2	understand the interconversions between the three states of matter in terms of:
	the names of the interconversions
	how they are achieved
	 the changes in arrangement, movement and energy of the particles
1.3	understand how the results of experiments involving the dilution of coloured solutions and diffusion of gases can be explained
1.4	know what is meant by the terms:
	• solvent
	• solute
	solution
	saturated solution

Specification points 1.5, 1.6 and 1.7 are in the Pearson Edexcel International GCSE in Chemistry (Modular) only.

(b)	Elements, compounds and mixtures
Learn	ners should:
1.8	understand how to classify a substance as an element, compound or mixture
1.9	understand that a pure substance has a fixed melting and boiling point, but that a mixture may melt or boil over a range of temperatures
1.10	describe these experimental techniques for the separation of mixtures:
	simple distillation
	fractional distillation
	• filtration
	crystallisation
	paper chromatography
1.11	understand how a chromatogram provides information about the composition of a mixture
1.12	understand how to use the calculation of R_f values to identify the components of a mixture
1.13	practical: investigate paper chromatography using inks/food colourings
1.13	practical: investigate paper chromatography using inks/food colourings

(c)	Atomic structure	
Learn	Learners should:	
1.14	know what is meant by the terms 'atom' and 'molecule'	
1.15	know the structure of an atom in terms of the positions, relative masses and relative charges of sub-atomic particles	
1.16	know what is meant by the terms: atomic number, mass number, isotopes and relative atomic mass (A _r)	
1.17	be able to calculate the relative atomic mass of an element (A_r) from isotopic abundances	

(d) The Periodic Table

Learners should:

- 1.18 understand how elements are arranged in the Periodic Table:
 - in order of atomic number
 - in groups and periods

1.19	understand how to deduce the electronic configurations of the first 20 elements from their positions in the Periodic Table
1.20	understand how to use electrical conductivity and the acid-base character of oxides to classify elements as metals or non-metals
1.21	identify an element as a metal or a non-metal according to its position in the Periodic Table
1.22	understand how the electronic configuration of a main group element is related to its position in the Periodic Table

(d) The Periodic Table

Learners should:

- 1.23 understand why elements in the same group of the Periodic Table have similar chemical properties
- 1.24 understand why the noble gases (Group 0) do not readily react

(e)	Chemical formulae, equations and calculations
Learn	ers should:
1.25	write word equations and balanced chemical equations (including state symbols):
	for reactions studied in this specification
	for unfamiliar reactions where suitable information is provided
1.26	calculate relative formula masses (including relative molecular masses) (M_r) from relative atomic masses (A_r)
1.27	know that the mole (mol) is the unit for the amount of a substance
1.28	understand how to carry out calculations involving amount of substance, relative atomic mass (A_r) and relative formula mass (M_r)
1.29	calculate reacting masses using experimental data and chemical equations
1.30	calculate percentage yield
1.31	understand how the formulae of simple compounds can be obtained experimentally, including metal oxides, water and salts containing water of crystallisation
1.32	know what is meant by the terms 'empirical formula' and 'molecular formula'
1.33	calculate empirical and molecular formulae from experimental data
1.36	practical: know how to determine the formula of a metal oxide by combustion (e.g. magnesium oxide) or by reduction (e.g. copper(II) oxide)

Specification points 1.34 and 1.35 are in the Pearson Edexcel International GCSE in Chemistry (Modular) only.

2 Inorganic chemistry: Part 1

The following sub-topics are covered in this section.

- (a) Reactivity series
- (b) Acids, alkalis and titrations
- (c) Acids, bases and salt preparations

(a)	Reactivity series
Learr	ners should:
2.1	understand how metals can be arranged in a reactivity series based on their reactions with:
	• water
	dilute hydrochloric or sulfuric acid
2.2	understand how metals can be arranged in a reactivity series based on their displacement reactions between:
	metals and metal oxides
	metals and aqueous solutions of metal salts
2.3	know the order of reactivity of these metals: potassium, sodium, lithium, calcium, magnesium, aluminium, zinc, iron, copper, silver, gold
2.4	know the conditions under which iron rusts
2.5	understand how the rusting of iron may be prevented by:
	barrier methods
	• galvanising
	sacrificial protection
2.6	understand the terms:
	oxidation
	reduction
	• redox
	oxidising agent
	reducing agent
	in terms of gain or loss of oxygen and loss or gain of electrons
2.7	practical: investigate reactions between dilute hydrochloric and sulfuric acids, and metals (e.g. magnesium, zinc and iron)

(b) Acids, alkalis and titrations Learners should: 2.14 describe the use of litmus, phenolphthalein and methyl orange to distinguish between acidic and alkaline solutions 2.15 understand how to use the pH scale, from 0–14, can be used to classify solutions as strongly acidic (0–3), weakly acidic (4–6), neutral (7), weakly alkaline (8–10) and strongly alkaline (11–14) 2.16 describe the use of universal indicator to measure the approximate pH value of an aqueous solution 2.17 know that acids in aqueous solution are a source of hydrogen ions and alkalis in a aqueous solution are a source of hydroxide ions 2.18 know that alkalis can neutralise acids

(C)	Acids, bases and salt preparations
Learr	ners should:
2.20	know the general rules for predicting the solubility of ionic compounds in water:
	common sodium, potassium and ammonium compounds are soluble
	all nitrates are soluble
	• common chlorides are soluble, except those of silver and lead(II)
	• common sulfates are soluble, except for those of barium, calcium and lead(II)
	 common carbonates are insoluble, except for those of sodium, potassium and ammonium
	 common hydroxides are insoluble except for those of sodium, potassium andcalcium (calcium hydroxide is slightly soluble)
2.21	understand acids and bases in terms of proton transfer
2.22	understand that an acid is a proton donor and a base is a proton acceptor
2.23	describe the reactions of hydrochloric acid, sulfuric acid and nitric acid with metals, bases and metal carbonates (excluding the reactions between nitric acid and metals) to form salts
2.24	know that metal oxides, metal hydroxides and ammonia can act as bases, and that alkalis are bases that are soluble in water
2.25	describe an experiment to prepare a pure, dry sample of a soluble salt, starting from an insoluble reactant
2.28	practical: prepare a sample of pure, dry hydrated copper(II) sulfate crystals starting from copper(II) oxide

Specification points 2.8, 2.9, 2.10, 2.11, 2.12, 2.13, 2.19, 2.26, 2.27 and 2.29 are in the Pearson Edexcel International GCSE in Chemistry (Modular) only.

3 Physical chemistry: Part 1

The following sub-topics are covered in this section.

(a) Energetics

(a)	Energetics
Learn	ers should:
3.1	know that chemical reactions in which heat energy is given out are described as exothermic and those in which heat energy is taken in are described as endothermic
3.2	describe simple calorimetry experiments for reactions such as combustion, displacement, dissolving and neutralisation
3.3	calculate the heat energy change from a measured temperature change using the expression Q = $mc\Delta T$
3.4	calculate the molar enthalpy change ($\Delta extsf{ extsf extsf{ extsf extsf extsf{ extsf ex} ex} extsf{ extsf{ extsf{ exts}$
3.8	 practical: investigate temperature changes accompanying some of the following types of change: salts dissolving in water neutralisation reactions displacement reactions combustion reactions

Specification points 3.5, 3.6 and 3.7 are in the Pearson Edexcel International GCSE in Chemistry (Modular) only.

4 Organic chemistry: Part 1

The following sub-topics are covered in this section.

- (a) Introduction
- (b) Crude oil
- (c) Alkanes
- (d) Alkenes

(a)	Introduction
Learr	ners should:
4.1	know that a hydrocarbon is a compound of hydrogen and carbon only
4.2	understand how to represent organic molecules using empirical formulae, molecular formulae, general formulae, structural formulae and displayed formulae
4.3	know what is meant by the terms: homologous series, functional group and isomerism
4.4	understand how to name compounds relevant to this specification using the rules of International Union of Pure and Applied Chemistry (IUPAC) nomenclature
	learners will be expected to name compounds containing up to six carbon atoms
4.5	understand how to write the possible structural and displayed formulae of an organic molecule given its molecular formula
4.6	understand how to classify reactions of organic compounds as substitution, addition and combustion
	knowledge of reaction mechanisms is not required

(b)	Crude oil
Learn	ers should:
4.7	know that crude oil is a mixture of hydrocarbons
4.8	describe how the industrial process of fractional distillation separates crude oil into fractions
4.9	know the names and uses of the main fractions obtained from crude oil: refinery gases, gasoline, kerosene, diesel, fuel oil and bitumen
4.10	know the trend in colour, boiling point and viscosity of the main fractions
4.11	know that a fuel is a substance that, when burned, releases heat energy
4.12	know the possible products of complete and incomplete combustion of hydrocarbons with oxygen in the air
4.13	understand why carbon monoxide is poisonous, in terms of its effect on the capacity of blood to transport oxygen
	references to haemoglobin are not required
4.14	know that, in car engines, the temperature reached is high enough to allow nitrogen and oxygen from air to react, forming oxides of nitrogen

(b)	Crude oil	
Learn	Learners should:	
4.15	explain how the combustion of some impurities in hydrocarbon fuels results in the formation of sulfur dioxide	
4.16	understand how sulfur dioxide and oxides of nitrogen contribute to acid rain	
4.17	describe how long-chain alkanes are converted to alkenes and shorter-chain alkanes by catalytic cracking (using silica or alumina as the catalyst and a temperature in the range of 600–700 °C)	
4.18	explain why cracking is necessary, in terms of the balance between supply and demand for different fractions	

(c)	Alkanes	
Learr	Learners should:	
4.19	know the general formula for alkanes	
4.20	explain why alkanes are classified as saturated hydrocarbons	
4.21	understand how to draw the structural and displayed formulae for alkanes with up to five carbon atoms in the molecule, and to name the unbranched-chain isomers	
4.22	describe the reactions of alkanes with halogens in the presence of ultraviolet radiation, limited to mono-substitution	
	knowledge of reaction mechanisms is not required	

(d)	Alkenes	
Learn	Learners should:	
4.23	know that alkenes contain the functional group >C=C<	
4.24	know the general formula for alkenes	
4.25	explain why alkenes are classified as unsaturated hydrocarbons	
4.26	understand how to draw the structural and displayed formulae for alkenes with up to four carbon atoms in the molecule, and name the unbranched-chain isomers	
	knowledge of cis/trans or E/Z notation is not required	
4.27	describe the reactions of alkenes with bromine to produce dibromoalkanes	
4.28	describe how bromine water can be used to distinguish between an alkane and an alkene	

5 Principles of chemistry: Part 2

The following sub-topics are covered in this section.

- (f) Ionic bonding
- (g) Covalent bonding

Principles of chemistry: Part 1, subtopics d & e will also be assessed in Unit 2

(f)	Ionic bonding
Learn	ers should:
5.1	understand how ions are formed by electron loss or gain
5.2	know the charges of these ions:
	• metals in Groups 1, 2 and 3
	• non-metals in Groups 5, 6 and 7
	• Ag ⁺ , Cu ²⁺ , Fe ²⁺ , Fe ³⁺ , Pb ²⁺ , Zn ²⁺
	 hydrogen (H⁺), hydroxide (OH⁻), ammonium (NH4⁺), carbonate (CO3²⁻), nitrate(NO3⁻), sulfate (SO4²⁻)
5.3	write formulae for compounds formed between the ions listed above
5.4	draw dot-and-cross diagrams to show the formation of ionic compounds by electron transfer, limited to combinations of elements from Groups 1, 2, 3 and 5, 6, 7
	only outer electrons need to be shown
5.5	understand ionic bonding in terms of electrostatic attractions
5.6	understand why compounds with giant ionic lattices have high melting and boiling points
5.7	know that ionic compounds do not conduct electricity when solid, but do conduct electricity when molten and in aqueous solution

(g)	Covalent bonding
Learn	ers should:
5.8	know that a covalent bond is formed between atoms by the sharing of a pair of electrons
5.9	understand covalent bonds in terms of electrostatic attractions
5.10	understand how to use dot-and-cross diagrams to represent covalent bonds in:
	• diatomic molecules, including hydrogen, oxygen, nitrogen, halogens and hydrogenhalides
	inorganic molecules including water, ammonia and carbon dioxide
	 organic molecules containing up to two carbon atoms, including methane, ethane, ethene and those containing halogen atoms
5.11	explain why substances with a simple molecular structures are gases or liquids, or solids with low melting and boiling points
	the term 'intermolecular' forces of attraction can be used to represent all forces between molecules

(g)	Covalent bonding	
Learn	Learners should:	
5.12	explain why the melting and boiling points of substances with simple molecular structures increase, in general, with increasing relative molecular mass	
5.13	explain why substances with giant covalent structures are solids with high melting and boiling points	
5.14	explain how the structures of diamond, graphite and C_{60} fullerene influence their physical properties, including electrical conductivity and hardness	
5.15	know that covalent compounds do not usually conduct electricity	

Specification points 5.16, 5.17, 5.18, 5.19, 5.20, 5.21, 5.22, 5.23 and 5.24 are in the Pearson Edexcel International GCSE in Chemistry (Modular) only.

6 Inorganic chemistry: Part 2

The following sub-topics are covered in this section.

- (d) Group 1 (alkali metals) lithium, sodium and potassium
- (e) Group 7 (halogens) chlorine, bromine and iodine
- (f) Gases in the atmosphere
- (g) Chemical tests

(d)	Group 1 (alkali metals) – lithium, sodium and potassium	
Learn	Learners should:	
6.1	understand how the similarities in the reactions of these elements with water provide evidence for their recognition as a family of elements	
6.2	understand how the differences between the reactions of these elements with air and water provide evidence for the trend in reactivity in Group 1	
6.3	use knowledge of trends in Group 1 to predict the properties of other alkali metals	
6.3	use knowledge of trends in Group 1 to predict the properties of other alkali metals	

(e)	Group 7 (halogens) – chlorine, bromine and iodine
Learners should:	
6.5	know the colours, physical states (at room temperature) and trends in physical properties of these elements
6.6	use knowledge of trends in Group 7 to predict the properties of other halogens
6.7	understand how displacement reactions involving halogens and halides provide evidence for the trend in reactivity in Group 7

Specification points 6.4 and 6.8 are in the Pearson Edexcel International GCSE in Chemistry (Modular) only.

(f)	Gases in the atmosphere
Learn	ers should:
6.9	know the approximate percentages by volume of the four most abundant gases in dry air
6.10	understand how to determine the percentage by volume of oxygen in air using experiments involving the reactions of metals (e.g. iron) and non-metals (e.g. phosphorus) with air
6.11	describe the combustion of elements in oxygen, including magnesium, hydrogen and sulfur
6.12	describe the formation of carbon dioxide from the thermal decomposition of metal carbonates, including copper(II) carbonate
6.13	know that carbon dioxide is a greenhouse gas and that increasing amounts in the atmosphere may contribute to climate change
6.14	practical: determine the approximate percentage by volume of oxygen in air using a metal or a non-metal

(g)	Chemical tests
Learn	ers should:
6.15	describe tests for these gases:
	hydrogen
	• oxygen
	carbon dioxide
	• ammonia
	chlorine
6.16	describe how to carry out a flame test
6.17	know the colours formed in flame tests for these cations:
	• Li ⁺ is red
	• Na ⁺ is yellow
	• K ⁺ is lilac
	• Ca ²⁺ is orange-red
	• Cu ²⁺ is blue-green
6.18	describe tests for these cations:
	• NH4 ⁺ using sodium hydroxide solution and identifying the gas evolved
	• Cu ²⁺ , Fe ²⁺ and Fe ³⁺ using sodium hydroxide solution
6.19	describe tests for these anions:
	• Cl ⁻ , Br ⁻ and I ⁻ using acidified silver nitrate solution
	• SO ₄ ²⁻ using acidified barium chloride solution
	• CO ₃ ²⁻ using hydrochloric acid and identifying the gas evolved
6.20	describe a test for the presence of water using anhydrous copper(II) sulfate
6.21	describe a physical test to show whether a sample of water is pure

г

7 Physical chemistry: Part 2

The following sub-topics are covered in this section.

- (b) Rates of reaction
- (c) Reversible reactions and equilibria

(b)	Rates of reaction	
Learr	Learners should:	
7.1	describe experiments to investigate the effects of changes in surface area of a solid, concentration of a solution, temperature and the use of a catalyst on the rate of a reaction	
7.2	describe the effects of changes in surface area of a solid, concentration of a solution, pressure of a gas, temperature and the use of a catalyst on the rate of a reaction	
7.3	explain the effects of changes in surface area of a solid, concentration of a solution, pressure of a gas and temperature on the rate of a reaction in terms of particle collision theory	
7.4	know that a catalyst is a substance that increases the rate of a reaction, but is chemically unchanged at the end of the reaction	
7.5	know that a catalyst works by providing an alternative pathway with lower activation energy	
7.7	practical: investigate the effect of changing the surface area of marble chips and of changing the concentration of hydrochloric acid on the rate of reaction between marble chips and dilute hydrochloric acid	
7.8	practical: investigate the effect of different solids on the catalytic decomposition of hydrogen peroxide solution	

(C)	Reversible reactions and equilibria
Learners should:	
7.9	know that some reactions are reversible and that this is indicated by the symbol \rightleftharpoons in equations
7.10	describe reversible reactions such as the dehydration of hydrated copper(II) sulfate and the effect of heat on ammonium chloride

Specification points 7.6, 7.11, 7.12, 7.13 and 7.14 are in the Pearson Edexcel International GCSE in Chemistry (Modular) only.

8 Organic chemistry: Part 2

The following sub-topics are covered in this section.

(e) Synthetic polymers

(e)	Synthetic polymers
Learn	ers should:
8.16	know that an addition polymer is formed by joining up many small molecules called monomers
8.17	understand how to draw the repeat unit of an addition polymer, including poly(ethene), poly(propene), poly(chloroethene) and (poly)tetrafluoroethene
8.18	understand how to deduce the structure of a monomer from the repeat unit of an addition polymer and vice versa
8.19	explain problems in the disposal of addition polymers, including:
	their inertness and inability to biodegrade
	the production of toxic gases when they are burned

Specification points 8.1, 8.2, 8.3, 8.4, 8.5, 8.6, 8.7, 8.8, 8.9, 8.10, 8.11, 8.12, 8.13, 8.14, 8.15, 8.20, 8.21 and 8.22 are in the Pearson Edexcel International GCSE in Chemistry (Modular) only.

Physics content

1 Forces and motion

The following sub-topics are covered in this section.

- (a) Units
- (b) Movement and position
- (c) Forces, movement, shape and momentum

(a) Units Learners should: 1.1 use the following units: kilogram (kg), metre (m), metre/second (m/s), metre/second² (m/s²), newton (N), second (s) and newton/kilogram (N/kg)

(b)	Movement and position
Learn	ers should:
1.3	plot and explain distance-time graphs
1.4	know and use the relationship between average speed, distance moved and time taken:
	average speed = $rac{ ext{distance moved}}{ ext{time taken}}$
1.5	practical: investigate the motion of everyday objects such as toy cars or tennis balls
1.6	know and use the relationship between acceleration, change in velocity and time taken:
	acceleration = $\frac{\text{change in velocity}}{\text{time taken}}$
	$a = \frac{(v-u)}{t}$
1.7	plot and explain velocity-time graphs
1.8	determine acceleration from the gradient of a velocity-time graph
1.9	determine the distance travelled from the area between a velocity-time graph and the time axis
1.10	use the relationship between final speed, initial speed, acceleration and distance moved:
	$(final speed)^2 = (initial speed)^2 + (2 \times acceleration \times distance moved)$
	$v^2 = u^2 + (2 \times a \times s)$

Specification point 1.2 is in the Pearson Edexcel International GCSE in Physics (Modular) only.

(c)	Forces, movement, shape and momentum
Learn	ers should:
1.11	describe the effects of forces between bodies such as changes in speed, shape or direction
1.12	identify different types of force such as gravitational or electrostatic
1.13	understand how vector quantities differ from scalar quantities
1.14	understand that force is a vector quantity
1.15	calculate the resultant force of forces that act along a line
1.16	know that friction is a force that opposes motion
1.17	know and use the relationship between unbalanced force, mass and acceleration:
	force = mass × acceleration
	$F = m \times a$
1.18	know and use the relationship between weight, mass and gravitational field strength:
	weight = mass × gravitational field strength
	$W = m \times g$
1.19	know that the stopping distance of a vehicle is made up of the sum of the thinking distance and the braking distance
1.20	describe the factors affecting vehicle stopping distance, including speed, mass, road condition and reaction time
1.21	describe the forces acting on falling objects (and explain why falling objects reach a terminal velocity)
1.22	practical: investigate how extension varies with applied force for helical springs, metal wires and rubber bands
1.23	know that the initial linear region of a force-extension graph is associated with Hooke's law
1.24	describe elastic behaviour as the ability of a material to recover its original shape after the forces causing deformation have been removed

Specification points 1.25, 1.26, 1.27, 1.28, 1.29, 1.30, 1.31, 1.32 and 1.33 are in the Pearson Edexcel International GCSE in Physics (Modular) only.

2 Electricity

The following sub-topics are covered in this section.

- (a) Units
- (b) Mains electricity
- (c) Energy and voltage in circuits

(a)	Units	
Learr	Learners should:	
2.1	use the following units: ampere (A), coulomb (C), joule (J), ohm (Ω), second (s), volt (V) and watt (W)	

(b)	Mains electricity
Learr	ners should:
2.2	understand how the use of insulation, double insulation, earthing, fuses and circuit breakers protects the device or user in a range of domestic appliances
2.3	understand why a current in a resistor results in the electrical transfer of energy and an increase in temperature, and how this can be used in a variety of domestic contexts
2.4	know and use the relationship between power, current and voltage:
	power = current × voltage
	$P = I \times V$
	and apply the relationship to the selection of appropriate fuses
2.5	use the relationship between energy transferred, current, voltage and time:
	energy transferred = current × voltage × time
	$E = I \times V \times t$
2.6	know the difference between mains electricity being alternating current (a.c.) and direct current (d.c.) being supplied by a cell or battery

(c)	Energy and voltage in circuits	
Learn	Learners should:	
2.7	explain why a series or parallel circuit is more appropriate for particular applications, including domestic lighting	
2.8	understand how the current in a series circuit depends on the applied voltage and the number and nature of other components	
2.9	describe how current varies with voltage in wires, resistors, metal filament lamps and diodes, and how to investigate this experimentally	
2.10	describe the qualitative effect of changing resistance on the current in a circuit	
2.11	describe the qualitative variation of resistance of light-dependent resistors (LDRs) with illumination and of thermistors with temperature	

(c)	Energy and voltage in circuits	
Learn	Learners should:	
2.12	know that lamps and LEDs can be used to indicate the presence of a current in a circuit	
2.13	know and use the relationship between voltage, current and resistance:	
	voltage = current × resistance	
	$V = I \times R$	
2.14	know that current is the rate of flow of charge	
2.15	know and use the relationship between charge, current and time:	
	charge = current × time	
	$Q = I \times t$	
2.16	know that electric current in solid metallic conductors is a flow of negatively charged electrons	
2.17	understand why current is conserved at a junction in a circuit	
2.18	know that the voltage across two components connected in parallel is the same	
2.19	calculate the currents, voltages and resistances of two resistive components connected in a series circuit	
2.20	know that:	
	voltage is the energy transferred per unit charge passed	
	the volt is a joule per coulomb	
2.21	know and use the relationship between energy transferred, charge and voltage:	
	energy transferred = charge × voltage	
	$E = Q \times V$	

Specification points 2.22, 2.23, 2.24, 2.25, 2.26, 2.27 and 2.28 are in the Pearson Edexcel International GCSE in Physics (Modular) only.

3 Energy resources and energy transfers

The following sub-topics are covered in this section.

- (a) Units
- (b) Energy transfers
- (c) Work and power

(a)	Units
Learn	ers should:
3.1	use the following units: kilogram (kg), joule (J), metre (m), metre/second (m/s), metre/second ² (m/s ²), newton (N), second (s) and watt (W)

(b)	Energy transfers	
Learn	Learners should:	
3.2	describe energy transfers involving energy stores:	
	 energy stores: chemical, kinetic, gravitational, elastic, thermal, magnetic, electrostatic, nuclear 	
	 energy transfers: mechanically, electrically, by heating, by radiation (light and sound) 	
3.3	use the principle of conservation of energy	
3.4	know and use the relationship between efficiency, useful energy output and total energy output:	
	efficiency = $\frac{\text{useful energy output}}{\text{total energy output}} \times 100\%$	
3.5	describe a variety of everyday and scientific devices and situations, explaining the transfer of the input energy in terms of the above relationship, including their representation by Sankey diagrams	
3.6	describe how thermal energy transfer may take place by conduction, convection and radiation	
3.7	explain the role of convection in everyday phenomena	
3.8	explain how emission and absorption of radiation are related to surface and temperature	
3.9	practical: investigate thermal energy transfer by conduction, convection and radiation	
3.10	explain ways of reducing unwanted energy transfer, such as insulation	

(c)	Work and power
Learn	ers should:
3.11	know and use the relationship between work done, force and distance moved in the direction of the force:
	work done = force × distance moved
	$W = F \times d$
3.12	know that work done is equal to energy transferred
3.13	know and use the relationship between gravitational potential energy, mass, gravitational field strength and height:
	gravitational potential energy = mass × gravitational field strength × height
	$GPE = m \times g \times h$
3.14	know and use the relationship:
	kinetic energy = $\frac{1}{2} \times \text{mass} \times \text{speed}^2$
	$KE = \frac{1}{2} \times m \times v^2$
3.15	understand how conservation of energy produces a link between gravitational potential energy, kinetic energy and work
3.16	describe power as the rate of transfer of energy or the rate of doing work
3.17	use the relationship between power, work done (energy transferred) and time taken:
	power = $\frac{\text{work done}}{\text{time taken}}$
	$P = \frac{W}{t}$
L	

Specification points 3.18 and 3.19 are in the Pearson Edexcel International GCSE in Physics (Modular) only.

4 Solids, liquids and gases: Part 1

The following sub-topics are covered in this section.

- (a) Units
- (b) Density and pressure

(a)	Units
Learı	ners should:
4.1	use the following units: degree Celsius (°C), Kelvin (K), joule (J), kilogram (kg), kilogram/metre ³ (kg/m ³), metre (m), metre ² (m ²), metre/second (m/s), metre/second ² (m/s ²), newton (N) and pascal (Pa)

(b)	Density and pressure
Learn	ers should:
4.3	know and use the relationship between density, mass and volume:
	density = $\frac{\text{mass}}{\text{volume}}$
	$\rho = \frac{m}{V}$
4.4	practical: investigate density using direct measurements of mass and volume
4.5	know and use the relationship between pressure, force and area:
	pressure = $\frac{\text{force}}{\text{area}}$
	$p = \frac{F}{A}$
4.6	understand how the pressure at a point in a gas or liquid at rest acts equally in all directions
4.7	know and use the relationship for pressure difference:
	pressure difference = height $ imes$ density $ imes$ gravitational field strength
	$p = h \times \rho \times g$

Specification points 4.2, 4.8, 4.9, 4.10, 4.11, 4.12, 4.13 and 4.14 are in the Pearson Edexcel International GCSE in Physics (Modular) only.

5 Waves

The following sub-topics are covered in this section.

(a) Units

Г

- (b) Properties of waves
- (c) The electromagnetic spectrum
- (d) Light and sound

Learners should:	(a)	Units
	Learn	ners should:
5.1 use the following units: degree (°), hertz (Hz), metre (m), metre/second (m/s) and second (s	5.1	use the following units: degree (°), hertz (Hz), metre (m), metre/second (m/s) and second (s)

(b)	Properties of waves	
Learn	Learners should:	
5.2	explain the difference between longitudinal and transverse waves	
5.3	know the definitions of amplitude, wavefront, frequency, wavelength and period of a wave	
5.4	know that waves transfer energy and information without transferring matter	
5.5	know and use the relationship between the speed, frequency and wavelength of a wave:	
	wave speed = frequency \times wavelength	
	$v = f imes \lambda$	
5.6	use the relationship between frequency and time period:	
	frequency = $\frac{1}{\text{time period}}$	
	$f = \frac{1}{T}$	
5.7	use the above relationships in different contexts, including sound waves and electromagnetic waves	
5.8	explain why there is a change in the observed frequency and wavelength of a wave when its source is moving relative to an observer, and that this is known as the Doppler effect	
5.9	explain that all waves can be reflected and refracted	

(c)	The electromagnetic spectrum
Learn	ers should:
5.10	know that light is part of a continuous electromagnetic spectrum that includes radio, microwave, infrared, visible, ultraviolet, x-ray and gamma ray radiations and that all these waves travel at the same speed in free space
5.11	know the order of the electromagnetic spectrum in terms of decreasing wavelength and increasing frequency, including the colours of the visible spectrum
5.12	explain some of the uses of electromagnetic radiations, including:
	radio waves: broadcasting and communications
	microwaves: cooking and satellite transmissions
	infrared: heaters and night vision equipment
	visible light: optical fibres and photography
	ultraviolet: fluorescent lamps
	 x-rays: observing the internal structure of objects and materials, including formedical applications
	gamma rays: sterilising food and medical equipment
5.13	explain the detrimental effects of excessive exposure of the human body to electromagnetic waves, including:
	microwaves: internal heating of body tissue
	• infrared: skin burns
	ultraviolet: damage to surface cells and blindness
	gamma rays: cancer, mutation
	and describe simple protective measures against the risks

ers should:
know that light waves are transverse waves and that they can be reflected and refracted
use the law of reflection (the angle of incidence equals the angle of reflection)
draw ray diagrams to illustrate reflection and refraction
practical: investigate the refraction of light, using rectangular blocks, semi-circular blocks and triangular prisms
know and use the relationship between refractive index, angle of incidence and angle of refraction:
$n = \frac{\sin i}{\sin r}$
practical: investigate the refractive index of glass, using a glass block
describe the role of total internal reflection in transmitting information along optical fibres and in prisms
explain the meaning of critical angle <i>c</i>

(d)	Light and sound
Learn	ers should:
5.22	know and use the relationship between critical angle and refractive index: $\sin c = \frac{1}{n}$
5.23	know that sound waves are longitudinal waves which can be reflected and refracted

Specification points 5.24, 5.25, 5.26, 5.27, 5.28 and 5.29 are in the Pearson Edexcel International GCSE in Physics (Modular) only.

6 Solids, liquids and gases: Part 2

The following sub-topics are covered in this section.

(c) Ideal gas molecules

Solids, liquids and gases: Part 1, subtopics a will also be assessed in Unit 2

(c)	Ideal gas molecules
Learn	ers should:
6.1	explain how molecules in a gas have random motion and that they exert a force, and hence a pressure, on the walls of a container
6.2	understand why there is an absolute zero of temperature, which is –273 $^{\circ}\text{C}$
6.3	describe the Kelvin scale of temperature and be able to convert between the Kelvin and Celsius scales
6.4	understand why an increase in temperature results in an increase in the average speed of gas molecules
6.5	know that the Kelvin temperature of a gas is proportional to the average kinetic energy of its molecules
6.6	explain, for a fixed amount of gas, the qualitative relationship between:
	pressure and volume at constant temperature
	pressure and Kelvin temperature at constant volume
6.7	use the relationship between the pressure and Kelvin temperature of a fixed mass of gas at constant volume:
	$\frac{p_1}{T_1} = \frac{p_2}{T_2}$
6.8	use the relationship between the pressure and volume of a fixed mass of gas at constant temperature:
	$p_1 V_1 = p_2 V_2$

7 Magnetism and electromagnetism

The following sub-topics are covered in this section.

- (a) Units
- (b) Magnetism
- (c) Electromagnetism
- (d) Electromagnetic induction

(a)	Units
Learners should:	
7.1	use the following units: ampere (A), volt (V) and watt (W)

(b)	Magnetism			
Learners should:				
7.2	know that magnets repel and attract other magnets and attract magnetic substances			
7.3	describe the properties of magnetically hard and soft materials			
7.4	understand the term magnetic field line			
7.5	know that magnetism is induced in some materials when they are placed in a magnetic field			
7.6	practical: investigate the magnetic field pattern for a permanent bar magnet and between two bar magnets			
7.7	describe how to use two permanent magnets to produce a uniform magnetic field pattern			

(c)	Electromagnetism				
Learn	Learners should:				
7.8	know that an electric current in a conductor produces a magnetic field around it				
7.12	understand why a force is exerted on a current-carrying wire in a magnetic field, and how this effect is applied in simple d.c. electric motors and loudspeakers				
7.13	use the left-hand rule to predict the direction of the resulting force when a wire carries a current perpendicular to a magnetic field				
7.14	describe how the force on a current-carrying conductor in a magnetic field changes with the magnitude and direction of the field and current				

Specification points 7.9, 7.10 and 7.11 are in the Pearson Edexcel International GCSE in Physics (Modular) only.

(d) **Electromagnetic induction** Learners should: 7.15 know that a voltage is induced in a conductor or a coil when it moves through a magnetic field or when a magnetic field changes through it and describe the factors that affect the size of the induced voltage 7.16 describe the generation of electricity by the rotation of a magnet within a coil of wire and of a coil of wire within a magnetic field, and describe the factors that affect the size of the induced voltage

Specification points 7.17, 7.18, 7.19 and 7.20 are in the Pearson Edexcel International GCSEin Physics (Modular) only.

8 Radioactivity and particles

The following sub-topics are covered in this section.

- (a) Units
- (b) Radioactivity
- (c) Fission and fusion

(a)	(a) Units			
Learn	Learners should:			
8.1	use the following units: becquerel (Bq), centimetre (cm), hour (h), minute (min) and second (s)			

(b)	Radioactivity				
Learn	Learners should:				
8.2	describe the structure of an atom in terms of protons, neutrons and electrons and use symbols such as $_6^{14}{ m C}$ to describe particular nuclei				
8.3	know the terms atomic (proton) number, mass (nucleon) number and isotope				
8.4	know that alpha (α) particles, beta (β^-) particles, and gamma (γ) rays are ionising radiations emitted from unstable nuclei in a random process				
8.5	describe the nature of alpha (α) particles, beta (β^-) particles and gamma (γ) rays, and recall that they may be distinguished in terms of penetrating power and ability to ionise				
8.6	practical: investigate the penetration powers of different types of radiation using either radioactive sources or simulations				
8.7	describe the effects on the atomic and mass numbers of a nucleus of the emission of each of the four main types of radiation (alpha, beta, gamma and neutron radiation)				
8.8	understand how to balance nuclear equations in terms of mass and charge				
8.9	know that photographic film or a Geiger–Müller detector can detect ionising radiations				
8.10	explain the sources of background (ionising) radiation from Earth and space				
8.11	know that the activity of a radioactive source decreases over a period of time and is measured in becquerels				
8.12	know the definition of the term 'half-life' and understand that it is different for different radioactive isotopes				
8.13	use the concept of the half-life to carry out simple calculations on activity, including graphical methods				
8.14	describe uses of radioactivity in industry and medicine				
8.15	describe the difference between contamination and irradiation				

(b) Radioactivity

Learners should:

- 8.16 describe the dangers of ionising radiations, including:
 - that radiation can cause mutations in living organisms
 - that radiation can damage cells and tissue
 - the problems arising from the disposal of radioactive waste and how the associated risks can be reduced

(c)	Fission and fusion				
Learn	Learners should:				
8.17	know that nuclear reactions, including fission, fusion and radioactive decay, can be a source of energy				
8.18	understand how a nucleus of U-235 can be split (the process of fission) by collision with a neutron and that this process releases energy as kinetic energy of the fission products				
8.19	know that the fission of U-235 produces two radioactive daughter nuclei and a small number of neutrons				
8.20	describe how a chain reaction can be set up if the neutrons produced by one fission strike other U-235 nuclei				
8.21	describe the role played by the control rods and moderator in the fission process				
8.22	understand the role of shielding around a nuclear reactor				
8.23	explain the difference between nuclear fusion and nuclear fission				
8.24	describe nuclear fusion as the creation of larger nuclei resulting in a loss of mass from smaller nuclei, accompanied by a release of energy				
8.25	know that fusion is the energy source for stars				
8.26	explain why nuclear fusion does not happen at low temperatures and pressures, due to electrostatic repulsion of protons				

9 Astrophysics

The following sub-topics are covered in this section.

- (a) Units
- (b) Motion in the universe
- (c) Stellar evolution

(a)	Units				
Leari	Learners should:				
9.1	use the following units: kilogram (kg), metre (m), metre/second (m/s), metre/second² (m/s²), newton (N), second (s), newton/kilogram (N/kg)				

(b)	Motion in the universe					
Learr	ners should:					
9.2	know that:					
	the universe is a large collection of billions of galaxies					
	a galaxy is a large collection of billions of stars					
	our solar system is in the Milky Way galaxy					
9.3	understand why gravitational field strength, g , varies and know that it is different on other planets and the Moon from that on the Earth					
9.4	explain that gravitational force:					
	causes moons to orbit planets					
	causes the planets to orbit the Sun					
	causes artificial satellites to orbit the Earth					
	causes comets to orbit the Sun					
9.5	describe the differences in the orbits of comets, moons and planets					
9.6	use the relationship between orbital speed, orbital radius and time period:					
	orbital speed = $\frac{2 \times \pi \times \text{orbital radius}}{\text{time period}}$					
	$v = \frac{2 \times \pi \times r}{T}$					

(c)	Stellar evolution				
Learn	Learners should:				
9.7	understand how stars can be classified according to their colour				
9.8	know that a star's colour is related to its surface temperature				
9.9	describe the evolution of stars of similar mass to the Sun through the following stages:				
	• nebula				
	• star (main sequence)				
	red giant				
	white dwarf				
9.10	describe the evolution of stars with a mass larger than the Sun				

Specification points 9.11, 9.12, 9.13, 9.14, 9.15, 9.16, 9.17 and 9.18 are in the Pearson Edexcel International GCSE in Physics (Modular) only.

4 Assessment information

Assessment requirements

Paper number	Level	Assessment information	Number of marks allocated in the paper
Unit 1	1/2	Assessed through a 1 hour and 10 minutes written examination set and marked by Pearson.	60
		The paper is weighted at 16.6% of the qualification.	
		A combination of different question styles, including multiple-choice questions, short-answer questions, calculations and extended open-response questions.	
		Assesses all the content prescribed in Section 2 Qualification at a glance, Content and assessment Unit 1 overview.	
Unit 2	1/2	Assessed through a 1 hour and 10 minutes written examination set and marked by Pearson.	60
		The paper is weighted at 16.6% of the qualification.	
		A combination of different question styles, including multiple-choice questions, short-answer questions, calculations and extended open-response questions.	
		Assesses all the content prescribed in Section 2 Qualification at a glance, Content and assessment Unit 2 overview.	

Paper number	Level	Assessment information	Number of marks allocated in the paper
Unit 3	1/2	Assessed through a 1 hour and 10 minutes written examination set and marked by Pearson.	60
		The paper is weighted at 16.6% of the qualification.	
		A combination of different question styles, including multiple-choice questions, short-answer questions, calculations and extended open- response questions.	
		Assesses all the content prescribed in Section 2 Qualification at a glance, Content and assessment Unit 3 overview.	
Unit 4	1/2	Assessed through a 1 hour and 10 minutes written examination set and marked by Pearson.	60
		The paper is weighted at 16.6% of the qualification.	
		A combination of different question styles, including multiple-choice questions, short-answer questions, calculations and extended	
		open-response questions.	
		Assesses all the content prescribed in Section 2 Qualification at a glance, Content and assessment Unit 4 overview.	
Unit 5	1/2	Assessed through a 1 hour and 10 minutes written examination set and marked by Pearson.	60
		The paper is weighted at 16.6% of the qualification.	
		A combination of different question styles, including multiple-choice questions, short-answer questions, calculations and extended open-response questions.	
		Assesses all the content prescribed in Section 2 Qualification at a glance, Content and assessment Unit 5 overview.	

Paper number	Level	Assessment information	Number of marks allocated in the paper
Unit 6	1/2	Assessed through a 1 hour and 10 minutes written examination set and marked by Pearson.	60
		The paper is weighted at 16.6% of the qualification.	
		A combination of different question styles, including multiple-choice questions, short-answer questions, calculations and extended open- response questions.	
		Assesses all the content prescribed in Section 2 Qualification at a glance, Content and assessment Unit 6 overview.	

The total number of marks for this qualification is 360. This total is obtained by adding up the marks for Unit 1, Unit 2, Unit 3, Unit 4, Unit 5 and Unit 6 (each out of 60 marks). The marks for the papers are not scaled.

Based on the overall mark, learners will be awarded a grade. The grades available range from 9 9 to 1 1, where 9 9 is the highest grade.

Experimental skills

The best way to develop experimental skills is to embed practical investigations in teaching or theory. The development of knowledge and experimental skills can then happen together, leading to secure acquisition of both knowledge and skills.

Our practical investigations are embedded within *3: Science content* as specification pointsin italics. The skills developed through these and other practicals will be assessed through written examinations.

In the assessment of experimental skills, learners may be tested on their ability to:

- solve problems set in a practical context
- apply scientific knowledge and understanding in questions with a practical context
- devise and plan investigations, using scientific knowledge and understanding when selecting appropriate techniques
- demonstrate or describe appropriate experimental and investigative methods, including safe and skilful practical techniques
- make observations and measurements with appropriate precision, record these methodically and present them in appropriate ways
- identify independent, dependent and control variables
- use scientific knowledge and understanding to analyse and interpret data to draw conclusions from experimental activities that are consistent with the evidence
- communicate the findings from experimental activities, using appropriate technical language, relevant calculations and graphs
- assess the reliability of an experimental activity
- evaluate data and methods taking into account factors that affect accuracy and validity.

Calculators

Learners will be expected to have access to a suitable electronic calculator for allexamination papers. Calculators that allow for the retrieval of text or formulae, or QWERTY keyboards will not be allowed for use in examinations.

Assessment objectives and weightings

		% in International GCSE (Modular)
AO1	Knowledge and understanding of science	38-42
AO2	Application of knowledge and understanding, analysis and evaluation of science	38-42
AO3	Experimental skills, analysis and evaluation of data andmethods in science	19–21
		100

Relationship of assessment objectives to components/papers

Unit number	Assessment objective		
	A01	AO2	AO3
Biology Unit 1	6.3-7.0%	6.3-7.0%	3.2-3.5%
Biology Unit 2	6.3-7.0%	6.3-7.0%	3.2–3.5%
Chemistry Unit 3	6.3-7.0%	6.3-7.0%	3.2-3.5%
Chemistry Unit 4	6.3–7.0%	6.3–7.0%	3.2–3.5%
Physics Unit 5	6.3-7.0%	6.3-7.0%	3.2-3.5%
Physics Unit 6	6.3-7.0%	6.3-7.0%	3.2-3.5%
Total for International GCSE	38-42%	38-42%	19–21%

All components will be available for assessment from June 2025.

Note: Totals have been rounded either up or down.

5 Administration and general information

Entries and forbidden combinations

Details of how to enter learners for the examinations for this qualification can be found in our *International information manual*. A copy is made available to all examinations officers and is also available on our website.

Learners should be advised that if they take two qualifications in the same subject, colleges, universities and employers are very likely to take the view that they have achieved only oneof the two GCSEs/International GCSEs. Learners or their advisers who have any doubts about subject combinations should check with the institution to which they wish to progress before embarking on their programmes.

Learners may take the Pearson Edexcel International GCSE in Science (Double Award) alongside the Pearson Edexcel International GCSE in Human Biology.

This qualification may not be taken alongside:

- Pearson Edexcel International GCSE in Biology (Modular) (4XBI1)
- Pearson Edexcel International GCSE in Chemistry (Modular) (4XCH1)
- Pearson Edexcel International GCSE in Physics (Modular) (4XPH1)
- Pearson Edexcel International GCSE in Biology (Linear) (4BI1)
- Pearson Edexcel International GCSE in Chemistry (Linear) (4CH1)
- Pearson Edexcel International GCSE in Physics (Linear) (4PH1)
- Pearson Edexcel International GCSE in Science (Double Award) (Linear) (4SD0)

Access arrangements, reasonable adjustments, special consideration and malpractice

Equality and fairness are central to our work. Our equality policy requires all learners to have equal opportunity to access our qualifications and assessments, and our qualifications to be awarded in a way that is fair to every learner.

We are committed to making sure that:

- learners with a protected characteristic (as defined by the UK Equality Act 2010) are not, when they are undertaking one of our qualifications, disadvantaged in comparison to learners who do not share that characteristic
- all learners achieve the recognition they deserve for undertaking a qualification and that this achievement can be compared fairly to the achievement of their peers.

Language of assessment

Assessment of this qualification will be available in English only. All learner work must be in English.

We recommend that learners have the ability to read and write in English at Level B2 of the Common European Framework of Reference for Languages.

Access arrangements

Access arrangements are agreed before an assessment. They allow learners with special educational needs, disabilities or temporary injuries to:

- access the assessment
- show what they know and can do without changing the demands of the assessment.

The intention behind an access arrangement is to meet the particular needs of an individual learner with a disability without affecting the integrity of the assessment. Access arrangements are the principal way in which awarding bodies comply with the duty under the UK Equality Act 2010 to make 'reasonable adjustments'.

Access arrangements should always be processed at the start of the course. Learners will then know what is available and have the access arrangement(s) in place for assessment.

Reasonable adjustments

The UK Equality Act 2010 requires an awarding organisation to make reasonable adjustments where a learner with a disability would be at a substantial disadvantage in undertaking an assessment. The awarding organisation is required to take reasonable steps to overcome that disadvantage.

A reasonable adjustment for a particular learner may be unique to that individual and therefore might not be in the list of available access arrangements.

Whether an adjustment will be considered reasonable will depend on a number of factors, including:

- the needs of the learner with the disability
- the effectiveness of the adjustment
- the cost of the adjustment
- the likely impact of the adjustment on the learner with the disability and other learners.

An adjustment will not be approved if it involves unreasonable costs to the awarding organisation or unreasonable timeframes or if it affects the security or integrity of the assessment. This is because the adjustment is not 'reasonable'.

Special considerations

Special consideration is a post-examination adjustment to a learner's mark or grade to reflect temporary injury, illness or other indisposition at the time of the examination/assessment, which has had, or is reasonably likely to have had, a material effect on a learner's ability to take an assessment or demonstrate their level of attainment in an assessment.

Further information

Please see our website for further information about how to apply for access arrangements and special considerations.

For further information about access arrangements, reasonable adjustments and special considerations, please refer to the JCQ website: <u>www.jcq.org.uk</u>.

Candidate malpractice

Candidate malpractice refers to any act by a candidate that compromises or seeks to compromise the process of assessment or which undermines the integrity of the qualifications or the validity of results/certificates.

Candidate malpractice in controlled assessments discovered before the candidate has signed the declaration of authentication form does not need to be reported to Pearson.

Candidate malpractice found in controlled assessments after the declaration of authenticity has been signed, and in examinations **must** be reported to Pearson on a *JCQ Form M1* (available at http://www.jcq.org.uk/exams-office/malpractice). The completed form should be emailed to candidatemalpractice@pearson.com. Please provide as much information and supporting documentation as possible. Note that the final decision regarding appropriate sanctions lies with Pearson.

Failure to report malpractice constitutes staff or centre malpractice.

Staff/centre malpractice

Staff and centre malpractice includes both deliberate malpractice and maladministration of our qualifications. As with candidate malpractice, staff and centre malpractice is any act that compromises or seeks to compromise the process of assessment, or undermines the integrity of the qualifications or the validity of results/certificates.

All cases of suspected staff malpractice and maladministration must be reported immediately, before any investigation is undertaken by the centre, to Pearson on a *JCQ Form M2* (available at www.jcq.org.uk/exams-office/malpractice).

The form, supporting documentation and as much information as possible should be emailed to <u>pqsmalpractice@pearson.com</u>. Note that the final decision regarding appropriate sanctions lies with Pearson.

Failure to report malpractice itself constitutes malpractice.

More-detailed guidance on malpractice can be found in the latest version of the document/*CQ Suspected Malpractice: Policies and Procedures,* available at <u>www.jcq.org.uk/exams-office/malpractice</u>.

Awarding and reporting

The International GCSE Science (Double Award) (Modular) will be graded and certificated on a 17-grade scale from 9 9 to 1 1 using the total subject mark, where 9 9 is the highest grade. Individual papers are not graded. The first certification opportunity for the Pearson Edexcel International GCSE in Science (Double Award) (Modular) will be in August 2025. Students whose level of achievement is below the minimum judged by Pearson to be of sufficient standard to be recorded on a certificate will receive an unclassified U result.

Unit results

This shows the total UMS for each unit and the associated grade boundaries. Students will receive a uniform mark between 0 and the maximum uniform mark for each unit.

Unit 1 (code: 4WSD1)

Unit Grade	Maximum uniform mark	9	8	7	6	5	4	3	2	1	U
	80	72	64	56	48	40	32	24	16	8	0

Unit 2 (code: 4WSD2)

Unit Grade	Maximum uniform mark	9	8	7	6	5	4	3	2	1	U
	80	72	64	56	48	40	32	24	16	8	0

Unit 3 (code: 4WSD3)

Unit Grade	Maximum uniform mark	9	8	7	6	5	4	3	2	1	U
	80	72	64	56	48	40	32	24	16	8	0

Unit 4 (code: 4WSD4)

Unit Grade	Maximum uniform mark	9	8	7	6	5	4	3	2	1	U
	80	72	64	56	48	40	32	24	16	8	0

Unit 5 (code: 4WSD5)

Unit Grade	Maximum uniform mark	9	8	7	6	5	4	3	2	1	U
	80	72	64	56	48	40	32	24	16	8	0

Unit 6 (code: 4WSD6)

Unit Grade	Maximum uniform mark	9	8	7	6	5	4	3	2	1	U
	80	72	64	56	48	40	32	24	16	8	0

Qualification results

This shows the total UMS for the qualification as a whole and the associated grade boundaries. The minimum uniform marks required for each grade: International GCSE in Science (Double Award) (Modular) (cash-in-code: 4XSD1)

Qualification	Max	Сар	9-9	9-8	8-8	8-7	7-7	7-6	6-6	6-5	5-5	5-4	4-4	4-3	3-3	3-2	2-2	2-1	1-1	U
grade	UMS																			
	480	480	432	408	384	360	336	312	288	264	240	216	192	168	144	120	96	72	48	0

Students with a uniform mark range 0-47 will be Unclassified.

Resitting of units

Learners can resit any unit irrespective of whether the qualification is to be cashed in. If a learner resits a unit more than once, only the better of the two most recent attempts of that unit will be available for aggregation to a qualification grade.

Results of units will be held in Pearson's Edexcel's unit bank for as many years as this specification remains available. Once International GCSE in Science (Double Award) (Modular) has been certificated, all unit results are deemed to be used up at that level. These results cannot be used again towards a further award of the same qualification at the same level.

Learner recruitment and progression

Pearson's policy concerning recruitment to our qualifications is that:

- they must be available to anyone who is capable of reaching the required standard
- they must be free from barriers that restrict access and progression
- equal opportunities exist for all learners.

Prior learning and other requirements

The qualification builds on the content, knowledge and skills developed in the Key Stage 3 Programme of Study (ages 11–14) or international equivalences for science.

Progression

Learners can progress from this qualification to:

- International Advanced Subsidiary, for example in Biology, Chemistry and/or Physics
- International Advanced Level, for example in Biology, Chemistry and/or Physics
- GCE Advanced Subsidiary, for example in Biology, Chemistry and/or Physics
- GCE Advanced Level, for example in Biology, Chemistry and/or Physics
- Level 3 vocational qualifications in science, for example BTEC Level 3 in Applied Science
- other comparable Level 3 qualifications, such as the International Baccalaureate
- employment, for example in a science-based industry where an apprenticeship may be available.

Appendices

Appendix 1: Codes	77
Appendix 2: Transferable skills	78
Appendix 3: Mathematical skills	80
Appendix 4: Command word taxonomy	82
Appendix 5: Suggested practical investigations	84
Appendix 6: The Periodic Table	87
Appendix 7: Physics formulae for relationships	88
Appendix 8: Electrical circuit symbols	90
Appendix 9: Glossary	91

Appendix 1: Codes

Type of code	Use of code	Code
Cash-in codes	Cash-in codes are used in combination with entry codes to aggregate the learner's unit scores to obtain the overall grade for the qualification.	4XSD1
Entry codes	To enter the learner for their examination, unit codes are used as entry codes.	Please refer to the Pearson Edexcel <i>Information Manual</i> ,
	To obtain the overall grade for the qualification, entry codes are used in combination with cash-in codes.	available on the <u>Pearson</u> <u>qualifications website</u> .
Unit codes	Each unit is assigned a unit code. This unit	Unit 1: 4WSD1/1B
	code is used as an entry code to indicate that a learner wishes to take the	Unit 2: 4WSD2/1B
	assessment for a particular unit.	Unit 3: 4WSD3/1C
		Unit 4: 4WSD4/1C
		Unit 5: 4WSD5/1P
		Unit 6: 4WSD6/1P

Appendix 2: Transferable skills

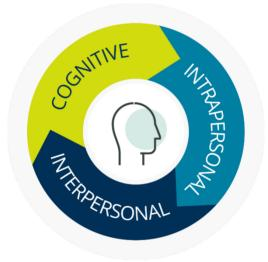
The need for transferable skills

In recent years, higher education institutions and employers have consistently flagged the need for learners to develop a range of transferable skills to enable them to respond with confidence to the demands of undergraduate study and the world of work.

The Organisation for Economic Co-operation and Development (OECD) defines skills, or competencies, as 'the bundle of knowledge, attributes and capacities that can be learned and that enable individuals to successfully and consistently perform an activity or task and can be built upon and extended through learning.'^[1]

To support the design of our qualifications, the Pearson Research Team selected and evaluated seven global 21st-century skills frameworks. Following on from this process, we identified the National Research Council's (NRC) framework ^[2] as the most evidence-based and robust skills framework, and have used this as a basis for our adapted skills framework.

The framework includes cognitive, intrapersonal skills and interpersonal skills.



The skills have been interpreted for this specification to ensure they are appropriate for the subject. All of the skills listed are evident or accessible in the teaching, learning and/or assessment of the qualification. Some skills are directly assessed. Pearson materials will support you in identifying these skills and developing these skills in learners.

The table on the next page sets out the framework and gives an indication of the skills that can be found in physics and indicates the interpretation of the skill in this area. A full subject interpretation of each skill, with mapping to show opportunities for learners' development is provided on the subject pages of our website: <u>qualifications.pearson.com</u>.

¹ OECD – Better Skills, Better Jobs, Better Lives: A Strategic Approach to Skills Policies (OECD Publishing, 2012)

² Koenig J A, National Research Council – *Assessing 21st Century Skills: Summary of a Workshop* (National Academies Press, 2011)

Cognitive skills	Cognitive processes and strategies	 Critical thinking Problem solving Analysis Reasoning Interpretation Decision making Adaptive learning Executive function
	Creativity	CreativityInnovation
	Intellectual openness	 Adaptability Personal and social responsibility Continuous learning Intellectual interest and curiosity
Intrapersonal skills	Work ethic/ conscientiousness	 Initiative Self-direction Responsibility Perseverance Productivity Self-regulation (metacognition, forethought, reflection) Ethics Integrity
	Positive core self-evaluation	 Self-monitoring/self- evaluation/self- reinforcement
sl	Teamwork and collaboration	 Communication Collaboration Teamwork Connection to convey a
Interpersonal skills	Leadership	 Cooperation Interpersonal skills Leadership Responsibility Assertive communication Self-presentation

Appendix 3: Mathematical skills

The table below identifies the mathematical skills that will be developed and assessed throughout this qualification. These are not explicitly referenced in the content.

		В	С	Ρ
1	Arithmetic and numerical computation			
А	Recognise and use numbers in decimal form	\checkmark	\checkmark	\checkmark
В	Recognise and use numbers in standard form	\checkmark	\checkmark	\checkmark
С	Use ratios, fractions, percentages, powers and roots	\checkmark	\checkmark	\checkmark
D	Make estimates of the results of simple calculations, without using a calculator	\checkmark		\checkmark
Е	Use calculators to handle sin x and sin ⁻¹ x, where x is expressed in degrees			\checkmark
2	Handling data		•	
А	Use an appropriate number of significant figures	\checkmark	\checkmark	\checkmark
В	Understand and find the arithmetic mean (average)	\checkmark	\checkmark	\checkmark
С	Construct and interpret bar charts	\checkmark	\checkmark	\checkmark
D	Construct and interpret frequency tables, diagrams and histograms	\checkmark		\checkmark
Е	Understand the principles of sampling as applied to scientific data	\checkmark		
F	Understand simple probability	\checkmark	\checkmark	\checkmark
G	Understand the terms mode and median	\checkmark		
Н	Use a scatter diagram to identify a pattern or trend between two variables	\checkmark	\checkmark	\checkmark
I	Make order of magnitude calculations	\checkmark	\checkmark	\checkmark
3	Algebra			
А	Understand and use the symbols <, >, \propto , ~		\checkmark	\checkmark
В	Change the subject of an equation	\checkmark	\checkmark	\checkmark
C	Substitute numerical values into algebraic equations using appropriate units for physical quantities	~	~	~
D	Solve simple algebraic equations	\checkmark	\checkmark	\checkmark
4	Graphs			
А	Translate information between graphical and numerical form	\checkmark	\checkmark	\checkmark
В	Understand that $y = mx + c$ represents a linear relationship		\checkmark	\checkmark
С	Plot two variables (discrete and continuous) from experimental or other data	\checkmark	\checkmark	\checkmark
D	Determine the slope and intercept of a linear graph	\checkmark	\checkmark	\checkmark
E	Understand, draw and use the slope of a tangent to a curve as a measure of rate of change		~	~
F	Understand the physical significance of area between a curve and the <i>x</i> -axis, and measure it by counting squares as appropriate			~

		В	С	Ρ
5	Geometry and trigonometry			
А	Use angular measures in degrees			\checkmark
В	Visualise and represent 2D and 3D objects, including 2D representations of 3D objects			~
С	Calculate areas of triangles and rectangles, surface areas and volumes of cubes	\checkmark		\checkmark

Appendix 4: Command word taxonomy

The following table lists the command words used in the external assessments.

Command word	Definition			
Add/Label	Requires the addition or labelling of a stimulus material given in the question, for example labelling a diagram or adding units to a table.			
Calculate	Obtain a numerical answer, showing relevant working.			
Comment on	Requires the synthesis of a number of variables from data/information to form a judgement.			
Compare	Looking for the similarities or differences of two (or more) things. Should not require the drawing of a conclusion. Answer must relate to both (or all) things mentioned in the question.			
Complete	Requires the completion of a table/diagram.			
Deduce	Draw/reach conclusion(s) from the information provided.			
Describe	To give an account of something. Statements in the response need to be developed, as they are often linked but do not need to include a justification or reason.			
Determine	The answer must have an element that is quantitative from the stimulus provided, or must show how the answer can be reached quantitatively. To gain maximum marks, there must be a quantitative element to the answer.			
Design	Plan or invent a procedure from existing principles/ideas.			
Discuss	• Identify the issue/situation/problem/argument that is being assessed within the question.			
	• Explore all aspects of an issue/situation/problem/argument.			
	• Investigate the issue/situation etc. by reasoning or argument.			
Draw	Produce a diagram using a ruler or freehand.			
Estimate	Find an approximate value, number or quantity from a diagram/given data or through a calculation.			
Evaluate	Review information (e.g. data, methods) then bring it together to form a conclusion, drawing on evidence including strengths, weaknesses, alternative actions, relevant data or information. Come to a supported judgement of a subject's quality and relate it to its context.			
Explain	An explanation requires a justification/exemplification of a point. The answer must contain some element of reasoning/justification – this can include mathematical explanations.			
Give/State/Name	All of these command words are really synonyms. They generally all require recall of one or more pieces of information.			
Give a reason/reasons	When a statement has been made and the requirement is only to give the reason(s) why.			

Command word	Definition			
Identify	Usually requires some key information to be selected from a given stimulus/resource.			
Justify	Give evidence to support (either the statement given in the question or an earlier answer).			
Measure	To determine the dimensions or angle from a diagram using an instrument such as a ruler or protractor.			
Plot	Produce a graph by marking points accurately on a grid from data that is provided and then draw a line of best fit through these points. A suitable scale and appropriately labelled axes must be included if these are not provided in the question.			
Predict	Give an expected result.			
Show that	Verify the statement given in the question.			
Sketch	Produce a freehand drawing. For a graph, this would need a line and labelled axes with important features indicated. The axes are not scaled.			
State what is meant by	When the meaning of a term is expected but there are different ways for how these can be described.			
Suggest	Use your knowledge to propose a solution to a problem in a novel context.			
Write	When the question asks for an equation.			
Verb proceeding a command word				
Analyse the data/graph to explain	Examine the data/graph in detail to provide an explanation.			
Multiple choice questions				
What, Why, Where, Which, How many	Direct command words used for multiple-choice questions.			

Appendix 5: Suggested practical investigations

The following suggestions are *additional* practical investigations that exemplify the scientific process. They can be used to supplement learners' understanding of biology, chemistry and physics in addition to the practical investigations found in the main body of the content.

Biology

- Investigate human responses to external stimuli.
- Investigate reaction times.
- Investigate the effect of pollutants on plant germination and plant growth.
- Investigate inheritance using suitable organisms or models.
- Investigate the speed of transmission of electrical impulses in the nervous system.
- Investigate the presence of glucose in simulated urine/body fluids.
- Investigate the effect of light and/or gravity on plant growth.
- Investigate the effect of exercise on heart rate.
- Investigate the relationship between organisms and their environment, using fieldwork techniques.
- Investigate the distribution of organisms in an ecosystem, using sampling techniques including:
 - o pooters
 - o sweep nets/pond nets
 - o pitfall traps and measure environmental factors including:
 - temperature
 - light intensity
 - pH.
- Investigate plant and animal cells with a light microscope.
- Investigate the effect of glucose concentration on rate of anaerobic respiration in yeast.
- Investigate how the structure of the leaf is adapted for photosynthesis.
- Investigate the effect of different factors on yoghurt making.
- Investigate the use of enzymes in washing powders.
- Investigate temperature loss in beakers of hot water of different sizes.

Chemistry

- Investigate the ease of thermal decomposition of carbonates, including calcium carbonate, zinc carbonate and copper carbonate.
- Compare the temperature rise produced when the same volume of water is heated by different fuels.
- Investigate the volume of air used up and products formed when candles are burned.
- Investigate the reactions of calcium compounds: the decomposition of calcium carbonate and the reaction of calcium oxide with water; the reaction of calcium carbonate with acid.
- Carry out simple neutralisation reactions of acids, using metal oxides, hydroxides and/or carbonates.
- Carry out electrolysis of sea water/acidified water.
- Investigate the rusting of iron.
- Investigate simple oxidation and reduction reactions, such as burning elements in oxygen or competition reactions between metals and metal oxides.
- Investigate the fractional distillation of synthetic crude oil and the ease of ignition and viscosity of the fractions.
- Investigate the products produced from the complete combustion of a hydrocarbon.
- Investigate the cracking of paraffin oil.
- Investigate the properties of a group of elements, e.g. Group 2.
- Investigate the properties of typical ionic compounds.
- Test predictions of whether a precipitate forms when soluble salts are mixed.
- Carry out a series of ion tests to identify unknown compounds.
- Build models of simple covalent molecules.
- Investigate the typical properties of simple and giant covalent compounds.
- Investigate the rate of reactions, such as magnesium and hydrochloric acid, or sodium thiosulfate and hydrochloric acid.
- Determine the formula of a hydrated salt such as barium chloride or copper sulfate by heating to drive off water of crystallisation.
- Prepare a substance and calculate the percentage yield, given the theoretical yield.
- Evaporate a solution to dryness to determine the mass of solute in a given mass of solution.
- Investigate the mass changes at the electrodes during the electrolysis of copper sulfate solution using copper electrodes.
- Investigate the migration of ions in, e.g. potassium manganate (VII) solution.
- Electroplate a metal object.
- Determine the volume of one mole of hydrogen gas by using the reaction of magnesium with hydrochloric acid.
- Determine the molar volume by measuring the volume and mass of a gas (e.g. carbon dioxide).
- Investigate simple reversible reactions, such as the decomposition of ammonium chloride.

Physics

- Investigate the power consumption of low-voltage electrical items.
- Investigate factors affecting the generation of electric current by induction.
- Investigate how the nature of a surface affects the amount of energy radiated or absorbed.
- Investigate models to show refraction, such as toy cars travelling into a region of sand.
- Investigate the areas beyond the visible spectrum, such as those found by Herschel and Ritter, who discovered infrared and ultraviolet (UV) respectively.
- Investigate the relationship between potential difference (voltage), current and resistance.
- Investigate the relationship between force, mass and acceleration.
- Investigate the forces required to slide blocks along different surfaces, with differing amounts of friction.
- Investigate how crumple zones can be used to reduce the forces in collisions.
- Investigate forces between charges.
- Conduct experiments to show the relationship between potential difference (voltage), current and resistance, for a component whose resistance varies with a given factor, such as temperature, light intensity and pressure.
- Investigate the motion of falling.
- Investigate momentum during collisions.
- Investigate power by running up the stairs or lifting objects of different weights.
- Investigate the critical angle for Perspex®/air, glass/air or water/air boundaries.
- Investigate factors affecting the height of rebound of bouncing balls.
- Investigate the temperature and volume relationship for a gas.
- Investigate the volume and pressure relationship for a gas.
- Investigate the absorption of light by translucent materials in order to simulate the absorption of rays.

Safety is an overriding requirement for all practical work. Centres are responsible for ensuring that whenever their learners complete practical work, appropriate safety procedures are followed.

0 4 He lium A He lium	20 Neon 10	40 argon 18	84 krypton 36	131 Xenon 54	[222] Rn adon 86	: fully
7	19 fluorine 9	35.5 CI 17	80 B r 35	127 iodine 53	[210] At astatine 85	orted but not
Q	16 0 8	32 S 16	79 Se selenium 34	128 Te 52	[209] Po 84	Elements with atomic numbers 112-116 have been reported but not fully authenticated
2	14 Nitrogen 7	31 Phosphorus 15	75 As arsenic 33	122 Sb 51	209 Bi 83	rs 112-116 ha
4	12 carbon 6	28 Silicon 14	73 Ge 9ermanium 32	119 50 ^{ti} Sn	207 P b 82	mic numbers a
б	5 Da ^{boron}	27 Al 13	70 Ga 31	115 Indium 49	204 TI 81	ents with ato
·			65 Zn 30	112 Cd cadmium 48	201 Hg 80	Elem
			63.5 Cu 29	108 Ag 47	197 Au 79	[272] Rg 111
			59 ^{nickel} Ni 28	106 Pd Pd 46	195 Pt 78	[271] Ds damstadtium 110
			59 Co cobalt 27	103 Rh 45	192 I r 77	[268] Mt 109
hydrogen			56 iron 26	101 Ru 44	190 Os ^{osmium} 76	[277] Hs hassium 108
			55 Mn ^{manganese} 25	[98] Tc 43	186 Re 75	[264] Bh ^{bohrium} 107
	Key relative atomic mass atomic symbol atomic (proton) number		52 Cr chromium 24	96 Mo 42	184 V 74	[266] Sg 106
Key			51 vanadium 23	93 Nb 41	181 Ta tantalum 73	[262] Db dubnium 105
	relativ atonic (48 Ti 22	91 Zr zirconium 40	178 Hf 72	[261] Rf ^{nutherfordium} 104
			45 Sc scandium 21	89 ^{yttrium} 39	139 La* Ianthanum 57	[227] Ac* actinium 89
5	9 B e ^{beryllium}	24 Mg 12	40 Ca calcium 20	88 Sr 38 38	137 Ba ^{barlum} 56	[226] Ra 88
	7 Li ^{lithium} 3	23 Na sodium	39 Potassium 19	85 Rb rubidium 37	133 Cs caesium 55	[223] Fr francium 87

Appendix 6: The Periodic Table

The Periodic Table of the Elements

* The lanthanoids (atomic numbers 58-71) and the actinoids (atomic numbers 90-103) have been omitted. The relative atomic masses of copper and chlorine have not been rounded to the nearest whole number.

Pearson Edexcel International GCSE in Science (Double Award) (Modular) Specification – Issue 1 – March 2024 © Pearson Education Limited 2024

Appendix 7: Physics formulae for relationships

The relationships listed below will **not** be provided for learners either in the form given or in rearranged form.

(1) the relationship between average speed, distance moved and time taken:

average speed = distance moved time taken

- (2) the relationship between force, mass and acceleration: force = mass × acceleration
- the relationship between acceleration, change in velocity and time taken: (3) acceleration = $\frac{\text{change in velocity}}{\text{time taken}}$

(4) the relationship between density, mass and volume:

density =
$$\frac{\text{mass}}{\text{volume}}$$

- (5) the relationship between work done, force and distance moved: work done = force × distance moved
- the energy relationships: (6) energy transferred = work done kinetic energy = $\frac{1}{2}$ × mass × speed² gravitational potential energy = mass $\times g \times$ height
- (7) the relationship between mass, weight and gravitational field strength: weight = mass × gravitational field strength
- (8) the relationship between an applied force, the area over which it acts and the resulting pressure: pressure = $\frac{\text{force}}{\text{area}}$

- (9) the relationship between charge, current, voltage, resistance, energy and power: charge = current × time voltage = current × resistance electrical power = voltage × current energy transferred = charge x voltage
- (10) the relationship between speed, frequency and wavelength of wave:wave speed = frequency × wavelength
- (11) the relationship between refractive index, angle of incidence and angle of refraction:

$$n = \frac{\sin i}{\sin r}$$

(12) the relationship between refractive index and critical angle:

$$\sin c = \frac{1}{n}$$

(13) the relationship for efficiency:

efficiency =
$$\frac{\text{useful energy output}}{\text{total energy output}} \times 100\%$$

(14) the relationship for pressure difference: pressure difference = height × density × gravitational field strength $p = h \times p \times g$

Appendix 8: Electrical circuit symbols

Description	Symbol	Description	Symbol
Conductors crossing with no connection		Heater	
Junction of conductors		Thermistor	-5-
Open switch		Light-dependent resistor (LDR)	* *
Cell	— —	Diode	— ∀ —
Battery of cells	+··· 	Light-emitting diode (LED)	
Power supply (DC)	_ * - _	Lamp	-&
Power supply (AC)	~	Loudspeaker	
Transformer		Microphone	_Ō
Transformer		Electric bell	
Ammeter	—(A)—	Earth or ground	
Voltmeter	—(v)—	Motor	—_M
Fixed resistor		Generator	—G—
Variable resistor	-2-	Fuse/circuit breaker	

Although these are the forms of circuit symbols that will be used in examination papers, there may be other internationally agreed symbols that are acceptable in learner answers.

Appendix 9: Glossary

Term	Definition
Assessment objectives	The requirements that learners need to meet to succeed in the qualification. Each assessment objective has a unique focus, which is then targeted in examinations or non-examined assessment (NEA). Assessment objectives may be assessed individually or in combination.
Cash-in codes	Cash-in codes are used in combination with entry codes to aggregate the learner's unit scores to obtain the overall grade for the qualification.
Entry codes	To enter the learner for their examination, unit codes are used as entry codes.
	To obtain the overall grade for the qualification, entry codes are used in combination with cash-in codes.
External assessment	Assessment set and marked by an awarding organisation, taken by centres at the same time in the global region.
JCQ	Joint Council for Qualifications. This is a group of UK exam boards which develops policy related to the administration of examinations.
Modular	Modular qualifications contain units of assessment. These units can be taken during the course of study. The final qualification grade is worked out from the combined unit results.
Uniform mark scale (UMS)	A learner's actual marks (or raw marks) will be converted into a UMS mark so that it is possible to see the proportionate result of a learner. The raw marks for each unit may differ, but the uniform mark will be the same.
Unit	A modular qualification will be divided into a number of units. Each unit will have its own assessment.
Unit codes	Each unit is assigned a unit code. This unit code is used as an entry code to indicate that a learner wishes to take the assessment for a particular unit.

For information about Pearson Qualifications, including Pearson Edexcel, BTEC and LCCI qualifications visit qualifications.pearson.com

Edexcel and BTEC are registered trademarks of Pearson Education Limited

Pearson Education Limited. Registered in England and Wales No. 872828 Registered Office: 80 Strand, London WC2R 0RL

VAT Reg No GB 278 537121

Getty Images: Alex Belmonlinsky

